

# Scientia Agropecuaria

Web page: http://revistas.unitru.edu.pe/index.php/scientiaagrop

Facultad de Ciencias Agropecuarias

Universidad Nacional de Trujillo

## REVIEW



# Pleurotus spp: A cosmopolitan fungi of biotechnological importance

L. A. Mastranzo-Pérez<sup>1</sup>, E. M. Hernández-Domínguez<sup>1</sup>, M. P. Falcón-León<sup>1</sup>,

J. Álvarez-Cervantes<sup>1</sup> \* ២

<sup>1</sup> Universidad Politécnica de Pachuca, Carretera Pachuca-Cd. Sahagún km 20, Ex Hacienda de Santa Bárbara, CP-43830, Zempoala, Hidalgo, México.

\* Corresponding author: jorge\_ac85@upp.edu.mx (J. Álvarez-Cervantes).

Received: 3 July 2024. Accepted: 31 December 2024. Published: 18 January 2025.

### Abstract

The genus *Pleurotus* presents a multivariate species diversity due to its ability to grow in different substrates and environments. Whether wild or cultivated, they are edible mushrooms, as they present a high nutritional value and are medicinal due to their bioactive compounds with positive health effects. The aim of this review is to highlight the importance of the genus *Pleurotus*, since it is a cosmopolitan mushroom, and its properties can be used in different industrial applications and be a functional alternative for our future. Due to their saprophytic nature, they produce enzymes that act on the substrate in which they grow, degrading lignocellulosic material such as wood, forest and agricultural residues, hardwoods, wood by-products, cereal straw, bagasse, etc., and thanks to this degradative capacity, their enzymes are used in a wide range of biotechnological and environmental applications. In order to increase their production and consumption not only for their nutritional qualities, but also for their nutraceutical and biotechnological qualities, ease of cultivation, low investment cost, etc., new ways are being sought to increase their performance in cultivation. Recently, research has expanded the search for alternative uses of the *Pleurotus* genus, which has led to an increase in its cultivation, as well as its application in different fields of biotechnology. The cultivation of *Pleurotus* mushrooms represents an opportunity to generate a sustainable process and incorporate the subsequent reuse of the spent substrate as compost or organic fertilizer reduces the amount of waste that ends up in landfills and minimizes methane production. This allows for a more sustainable and environmentally friendly production model. Therefore, it is necessary to develop strategies for the promotion, marketing and sustainable production of products derived from these fungi.

Keywords: functional food; biodegradation; bioremediation; bioactive compounds; nutraceutical; Pleurotus.

DOI: https://doi.org/10.17268/sci.agropecu.2025.008

### Cite this article:

Mastranzo-Pérez, L. A., Hernández-Domínguez, E. M., Falcón-León, M. P., & Álvarez-Cervantes, J. (2025). *Pleurotus* spp: a cosmopolitan fungi of biotechnological importance. *Scientia Agropecuaria*, *16*(1), 79-91.

### 1. Introduction

The genus *Pleurotus* described by Paul Kumm in 1871, is widely distributed worldwide and its taxonomy is complex due to a high degree of morphological variability of the fruiting bodies, which is mainly attributed to various environmental factors (Velázquez-De Lucio et al., 2022). *Pleurotus* production is concentrated in Asia (China, Japan, South Korea, Taiwan, Thailand, Vietnam and India); China is the largest producer of this genus, and the most cultivated species are *Pleurotus ostreatus* and *Pleurotus cornucopi*, however, recently *Pleurotus eryngii* and *Pleurotus nebrodensis* have been successfully produced. In China, *Pleurotus* spp. production increased almost 200 % from 1997 to 2010 (Royse & Sanchez, 2017).

In the United States, *Pleurotus* spp. production increased substantially from 908 tons in 1998 to

3389 tons in 2013, with a marked increase in the number of growers in the country (97, 119, 122 for 2013, 2014 and 2015 respectively). In the case of Canada, *Pleurotus* production from 2013 to 2014 increased 26 %, with a focus on *P. ostreatus* and *P. eryngii* (Royse & Sanchez, 2017).

More than 20 species of *Pleurotus* are reported in Mexico, with *P. ostreatus* being the most studied and consumed species (**Guzmán**, 2000). Due to the diversity of species these mushrooms can present colors: yellow, cream, white, gray, brown and pink, possess fruiting bodies of rounded and convex shape that widens and almost always in the form of a shell, hence this species of mushroom is known as oyster mushroom and presents a stem that is attached to a cap (Viruthambigai et al., 2019; Rajarathnam et al., 1987), underneath are lamellae where the reproductive structures of the fungus called basidia are formed and are responsible for forming the spores (Muzaffar et al., 2023).

They are wood decomposers, growing on a great variety of forest and agricultural wastes, hardwoods, wood by-products, cereal straws, bagasse, etc. They constitute a variable group with well-defined characteristics: they are born from spores, lack chlorophyll, reproduce sexually or asexually and have a body formed by filaments called hyphae that together form a mycelium. They are widely distributed in the natural environment and for feeding they excrete enzymes on the substrate on which they grow; they are saprophytic and heterotrophic (Adline et al., 20215).

In Mexico, the fungus is known as "seta", but it is also called "orejas blancas, orejas de palo, orejas de patancán, orejas de cazahuate and orejas de izote" (Gaitán-Hernández et al., 2002). It is characterized by growing naturally in temperate and tropical forests on trees, trunks, shrubs and other woody plants such as *Agave salmiana* (maguey plant) (Amit et al., 2020), the fungus that grows wild on this plant is known as maguey mushroom (Figure 1) (Morales-Flores et al., 2022). Maguey mushrooms are highly appreciated in rural areas of central Mexico, and they have been consumed in various traditional dishes such as soups, "quesadillas" or "guisados" (González-Tijera et al., 2024).

The cultivation of mushrooms for human consumption is an activity that has increased significantly, not only for their nutritional value, but also for their nutraceutical, organoleptic and biotechnological properties (Velázquez-De Lucio et al., 2024). Global mushroom production in 2018-2019 was estimated at 43 million tons with *Lentinula edodes* (shiitake) contributing 26%, *Auricularia* spp 21%, *Pleurotus ostreatus* 16%, *Agaricus bisporus* (mushroom) 11%, considering the growth patterns of these major mushrooms, it is estimated that, globally, mushroom production may exceed 50 million tons by 2025 (Singh et al., 2021).

The most outstanding cases are those of Spain, Brazil and Mexico, although there are also efforts to cultivate it in other areas of the American continent. Spain is the largest producer of *Pleurotus*; in 2013 its production reached 14,893 tons, while Brazil produced 5,160 tons for the same year. In Mexico in 2014, production was 3,000 tons (1.6 times more than in 1998), with a view to increase not only for its nutritional qualities, but also nutraceutical and biotechnological, ease of cultivation, low investment cost, etc. Recently, research has broadened the search for alternative uses of the Pleurotus genus, so an increase in its cultivation is expected (Royse & Sánchez, 2017). Since 2015, there has been an increase in studies on the nutritional content and pharmacological effect as antioxidant, antimicrobial, anti-inflammatory, antitumor, immunomodulatory, among other effects, of both the fruiting bodies and the mycelium extracts of *Pleurotus* spp. which present a great renewable and easily accessible resource for the development of functional foods and nutraceutical (Figure 2) (Gomes et al., 2016).



Figure 1. Mushroom cultivation *P. ostreatus* grown on cereal straw. a) mushroom white, b) mushroom pink, c) mushroom gray, and d) mushroom brown, grown on *Agave salmiana* (maguey pulquero).

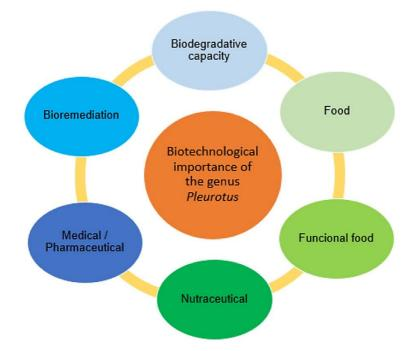


Figure 2. Biotechnological importance of the genus Pleurotus.

The following is a review with the purpose of showing the importance of this genus and its applications in the environmental, food and medical areas, since it can be a functional alternative for our future. The genus *Pleurotus* presents a high nutritional

value, therapeutic properties and thanks to their bioactive compounds and the degradative capacity of their enzymes, they have a wide range of biotechnological applications that could be attractive in different industrial and service sectors (**De Obeso and Scheckhuber, 2021**; **Grabarczyk et al., 2019**) (Figure 3).

Some biotechnological applications of the genus *Pleurotus* are discussed below.

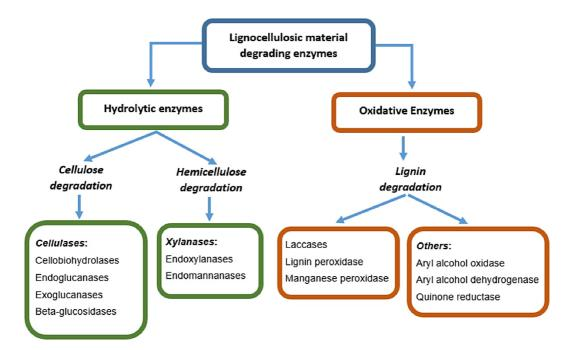


Figure 3. Scheme of the main enzymes involved in the degradation processes of lignocellulosic material.

### 2. Bio-degradative capacity of *Pleurotus* spp

Mushrooms decompose plant debris, using it as a source of nutrients and thereby obtain new organic compounds, eliminating waste without deteriorating the environment. All this is possible thanks to the bio-degradative capacity of hydrolytic and oxidative enzymes that allow the fungus to degrade these molecules into low molecular weight compounds of easy absorption to perform their basic functions of growth and fruiting (Adline et al., 2021; Salmones, 2017), grow rapidly and successfully using various lignocellulosic residues, due to their ability to secrete degrading enzymes such as cellulases, hemicellulases, xylanases and oxidative enzymes such as lignin peroxidase (LiP), manganese peroxidase (MnP), laccases, among others (Figure 3) (El Enshasy et al., 2021; Ritota & Manzi, 2019), resulting in a white degradation of the lignocellulosic material, a phenomenon known as fungal white wood rot.

The biological degradation of lignocellulose into compounds of lower molecular weight and higher digestibility is necessary for the fungus to perform its basic functions of growth and fructification (Atiwesh et al., 2022). The ligninocellulolytic enzymes produced by the genus *Pleurotus* have a high potential for application in industries such as paper, chemical, textile, food, pharmaceutical, agricultural and recently for the production of bioenergy from agro-industrial wastes (Pilafidis et al., 2022; Salmones, 2017), therefore, the cultivation of *Pleurotus* spp can be considered as a prominent biotechnological process for the reduction and valorization of waste, which can be used to produce value-added products and thus contribute to the circular economy (Bermúdez-Savón et al., 2023; Zou et al., 2023).

### 3. Application of *Pleurotus* spp in bioremediation

Bioremediation is defined as a technology that promotes the remediation of contaminated areas using microorganisms (Hu et al., 2021; Ferrera et al., **2007**). Typically, bioremediation treatments are performed with bacteria, because they are easily cultivated, grow rapidly and can use organic contaminants as carbon and energy sources. However, in recent years, the use of white rot fungi, has shown great potential for the biodegradation of a wide spectrum of xenobiotics such as polycyclic aromatic hydrocarbons, synthetic and natural dyes, some pesticides such as pentachlorophenol, pharmaceuticals, industrial effluents, detergents, among others (Tabla 1) (Hadibarata et al., 2022; Maadani Mallak et al., 2020; Sekan et al., 2019; Singh et al., 2013), thanks to the fact that they possess powerful enzymatic systems and the formation of free radicals from veratryl alcohol, manganese and organic acids such as oxalic or malonic, which intervenes in the oxidation of these pollutants (Sekan et al., 2019). The use of fungi of the genus Pleurotus in bioremediation or mycoremediation applications is considered a sustainable strategy in the recovery of environments contaminated by toxic substances, biodegradation of agricultural or agro-industrial waste (El-Ramady et al., 2022).

#### Tabla 1

Applications of *Pleurotus* mycoremediation in different areas

Area	Biodegradable / bioabsorbed substance	Pleurotus species	Referencia	
Dyes	Malachite green	P. pulmonarius	Leo et al., 2019	
Dyes	Congo red	P. cystidiosus	Kamakshi et al., 2024	
Pesticides	Chlorpyrifos and carbofuran	P. pulmonarius	Wali et al., 2020	
Pesticides	Endonsulfan	P. ostreatus	Sadiq et al., 2019	
Petroleum derivatives	Diesel fuel	P. florida	Roshandel et al., 2021	
Petroleum derivatives	Crude oil and motor oil	P. pulmonarius	Adenipekun & Fasidi, 2023	
	Degradation of dyes: brilliant blue R, methyl red,			
Wastewater	malachite green, bioabsorption of heavy metals:	Bhatnagar et al., 2021		
	lead, chromium, nickel			
Wastewater	Bioabsorption of copper, iron, manganese and	Destation		
	zinc	P. pulmonarius	Muliyadi et al., 2022	
Drugs	Sulfamethoxazole	P. ostreatus	Sá et al., 2024	
Drugs	Diclofenaco, naproxeno y ketoprofeno	P. djamor	Cruz-Ornelas et al., 2019	
Aromatic compounds	Diclofenac, naproxen and ketoprofen	P. ostreatus	Kumar et al., 2022	
Aromatic compounds	Polychlorinated biphenyls	P. ostreatus	Šrédlová et al., 2020	
Aromatic compounds	Benzopyrene	P. eryngii	Hadibarata et al., 2020	
Tumor promoter	Phorbol esters	P. pulmonarius	Gomes et al., 2022	

The genus *Pleurotus* can also develop on substrates added with crude oil (Mohammadi-Sichani et al., 2019). *P. djamor*, *P. ostreatus* (Ferrera et al., 2007), *P. pulmonarius* (Njoku et al., 2016) and *P. florida* (Roshandel et al., 2021) managed to grow in culture media and soils contaminated with different concentrations of oil and its derivatives, the results obtained are quite important from a biotechnological point of view, since they can be channeled for the bioremediation of lands and waters contaminated by hydrocarbons from oil.

Another proposed use for bioremediation is in waters contaminated by the dye industry, in a study it was observed that oxidative enzymes (laccase and MnP) from P. djamor, degraded 90.39% of trypan blue dye (Direct Blue 14) (Singh et al., 2013). These oxidative enzymes, now coming from P. florida, P. eryngii and P. sajor-caju, are also capable of degrading bright green dye, a polluting dye in industrial effluents (Naraian et al., 2018). On the other hand, the laccase enzymes, MnP and catechol oxidase of P. eryngii were responsible for the degradation of the reactive blue dye 21 in aqueous solution, used in the textile industry (Abd et al., 2019). Also, the use of P. ostreatus has been proven to decrease contamination with triclosan, a chemical compound with a slight phenol odor that causes serious diseases when ingested. P. ostreatus has the ability to biodegrade large amounts of triclosan in aqueous environments. These studies open ideas for future research on the ability of fungi to remove contaminants from wastewater and activated sludge (Maadani Mallak et al., 2020).

Most of the bioremediation studies conducted have been at the laboratory level, scaling up the process to industrial levels faces methodological challenges, both in substrate handling and fungal biomass production (Salmones, 2017).

#### Table 2

Proximal composition (%) of some Pleurotus species

## 4. Pleurotus spp in the Food Industry

The fruiting body of mushrooms is attractive for the remarkable nutritional properties they represent. Fresh mushrooms have their own peculiar taste, the flavor of mushrooms are also of high culinary value, promote the formation of gastric juice and intestinal activity, which makes it a delicious food (**Chun et al., 2020**). *Pleurotus* species are considered as a complete,

healthy and suitable food for people, since they are rich in protein, which contain the nine essential amino acids required by humans (Effiong et al., 2024; Majesty et al., 2019) (Table 2), these are of higher nutritional value than plant proteins and milk, but lower compared to meat, they also contain carbohydrates, crude fiber, are low in fat, ash and high water content, they are also rich sources of minerals (Na, P, Fe and K) and vitamins (thiamine, riboflavin, ascorbic acid, ergosterin and niacin) (El-Ramady, 2022; Galappaththi et al., 2021; Raman et al., 2021). The nutritional composition is affected by various factors, the most important are environmental factors and the composition of the substrate, in which the mycelium can colonize with its maximum rate of extension, capable of fructifying in the shortest possible time and producing fruiting bodies of the best quality and nutritional content. As part of the substrate preparation, it is possible to add some compounds and supplements to enrich the formulation and obtain better yields (Muswati et al. 2021; Elattar et al., 2019).

After harvesting, mushrooms have a very short halflife of 1 to 3 days at room temperature (15 - 22 °C), as they are prone to changes in texture and color, loss of nutrients and flavor; their high degree of moisture content favors the risk of microbial contamination, altering the physicochemical constituents of the fruiting body and, therefore, require proper processing and preservation (**Huo et al., 2023**, **Raman et al., 2021**).

Mushroom	н	Р	С	L	Α	F	Reference
P. ostreatus	90.7	18.3	71.3	2.6	7.8	14.3	Jacinto-Azevedo et al., 2021
P. eryngii	88.0	18.8	57.0	2.3	5.5	10.0	Sardar et al., 2022
P. citrinopileatus	88.9	30.0	42.5	3.9	7.7	20.8	Singh & Singh, 2011
P. citrinopileatus	-	37.6	36.3	2.2	7.9	7.0	Dimopoulou et al., 2022
P. flabellatus	91.0	21.6	57.4	1.8	10.7	11.9	Mshandete & Cuff, 2009
P. flabellatus	90.0	27.6	37.5	3.7	7.2	24.4	Ahmed et al., 2016
P. djamor	79.5	35.5	44.8	1.7	5.9	14.6	Jegadeesh et al., 2018
P. pulmonarius	78.8	20.3	34.0	2.6	7.3	9.0	Silva et al., 2002
P. pulmonarius	-	11.3	75.6	2.0	3.1	8.0	Oyetayo et al., 2021
P. florida	87.5	20.5	42.8	2.3	9.0	11.5	Ahmed et al., 2008
P. florida	90.0	22.7	39.1	4.1	8.3	25.8	Ahmed et al., 2016
P. sajor-caju	87.0	24.6	39.8	2.3	8.3	210.9	Alam et al., 2007
P. sajor-caju	90.0	25.5	38.0	4.0	7.23	25.2	Ahmed et al., 2016
P. tuber-regium	87.1	22.1	63.0	1.1	3.0	10.9	ljeh et al., 2009
P. tuber-regium	91.4	10.5	60.1	2.8	20.2	5.71	Magamana et al., 2023
P. eous	86.8	24.1	45.6	4.7	9.8	15.9	Kortei & Wiafe-Kwagyan, 2015

H: humidity, P: protein, C: carbohydrates, L: lípids, A: ash, F: fiber.

Mushrooms should be consumed fresh or undergo freezing, dehydration or brining processes to preserve their quality for human consumption, and should not be stored in humid, hot and dirty environments (Abou et al., 2023; Diamantopoulou & Philippoussis, 2015).

Currently, there are several methods for preserving mushrooms and extending their shelf life. There are processing methods that give mushrooms a short-term shelf life (weeks to months), for example: refrigeration (0 - 5 °C), vacuum packing, chemical treatment, blanching, radiation; and long-term (up to one year), for example: freezing (below -20 °C), canning and drying or dehydrating (**Rai & Arumuganathan, 2008**).

### 5. Pleurotus ssp as a functional food and nutraceutical

Mushrooms present an added value in food, since in addition to being a nutritious food, they can be considered as a functional food (**Teniou et al.**, **2022**).

The difference between "conventional" and "functional" foods lies in the effect they exert on the human body, while conventional foods fulfill their traditional function of providing nutrients that help the body's ordinary functions, functional foods are foods, whether in natural or processed form, that in addition to their nutritional components, contain additional components that favor the preservation or care of a person's health, physical capacity and mental state (**Teniou et al., 2022**; **Espinosa-Páez et al., 2021**).

Functional foods can be natural, or those to which some component has been added or increased in content or eliminated, or those to which the nature or bioavailability of some of their components has been modified, or any of the above combinations (Gupta & Pragya, 2021; Silveira et al., 2003). There is confusion in differentiating between functional food and a nutraceutical, since their definitions are similar. A nutraceutical is any substance that may be present in food that provides health benefits, including disease prevention and treatment, beyond basic nutrition (**Bonciu**, 2020; **Valencia del Toro & Garín**, 2017).

A nutraceutical compound can be defined as a dietary supplement, presented in a pharmaceutical formulation (pills, capsules, tablet, powder, etc.), of a concentrated bioactive natural substance, present in food and which, taken in doses higher than those existing in those foods, presumably, has a favorable effect on health, greater than that which the normal food could have (Sneha et al., 2022; Rojas et al., 2015).

Comparing this second definition of a nutraceutical and that of functional food, it can be said that the nutraceutical product is a functional food (or part thereof) but presented in a pharmaceutical form (**Figure 4**) for human consumption as a nutritional supplement, obtaining a positive effect on health, while the functional food is presented and consumed as food itself and that a beneficial effect on health is also obtained (**Daliu et al., 2019**).

Mushroom nutraceutical products are defined as pure or partially refined or unrefined products from fruiting bodies, mycelium or filtered culture medium after mycelial growth in culture. Mushrooms of the genus *Pleurotus* and their bioproducts, such as extracts and powders derived from mycelium or fruiting bodies, could be consumed as functional food or as nutraceutical supplements (**Figure 4**) by both healthy subjects and those afflicted with any ailment or ailment for their medicinal properties (**Kumar, 2020**; **Carrasco-González et al., 2017**).

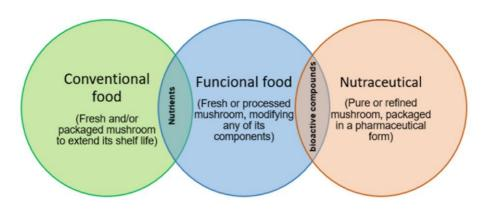


Figure 4. Relationship between a conventional food, functional food and a nutraceutical.

6. Medicinal properties of fungi of the genus *Pleurotus* Mushrooms of the genus *Pleurotus* are not only appreciated for their organoleptic and nutritional properties, but also for their medicinal properties

### (Juárez-Hernández et al., 2023).

Medicinal properties are mainly attributed to primary and secondary metabolites (bioactive compounds) present in the fruiting bodies of the fungus (Sen et al., 2021), in the mycelium (Illuri et al., 2022) and in the culture medium derived from mycelial growth (Ogidi et al., 2020; Salmones, 2017).

Among the main medicinal activities of secondary metabolites are the following: antibacterial, antiviral, antifungal, antitumor, anti-inflammatory, antiallergic and immunomodulatory activity (Torres-Martínez et al., 2022, Beltrán-Delgado et al., 2020). The bioactive compounds of the genus *Pleurotus* are varied, among which are polysaccharides, protein-polysaccharide complexes, fatty acids, steroids, terpenes, saponins, vitamins, phenolic compounds, alkaloids, peptides, enzymes (lectins, cellulases,

xylanases, laccases, invertases), minerals, as well as other molecules (**Beltrán-Delgado et al., 2020**; **Cuzcano-Ruiz et al., 2020**; **Ogidi et al., 2020**).

Some examples of the pharmacological activity of bioactive compounds extracted from different *Pleurotus* species are listed in **Table 3**.

According to the table above, it is observed that the therapeutic activity of the bioactive compounds of *Pleurotus* spp. is wide (Martínez-Flores et al., 2021), it is important to identify and characterize these compounds for their use in pharmacological and clinical treatments, on the other hand, the identification of the synergistic effect of these substances in the human organism would give the possibility of taking full advantage of their therapeutic potential, so this could be used to obtain bioproducts with great application in the medical-pharmaceutical industry. Therefore, fungi of the *Pleurotus* genus are a valuable resource for the well-being of human beings (Galappaththi et al., 2021; Sen et al., 2021).

### Table 3

Therapeutic activity of bioactive compounds of the genus Pleurotus

Bioactive compounds	Activity	Pleurotus species	Reference
Polysaccharide (β-glucan)	Antitumor	P. tuber-regium	Zhang et al., 2004
Polysaccharide (β-glucan)	Antinociceptive	P. pulmonarius	Smiderle et al., 2008
Polysaccharide (β-glucan)	Antinociceptive	P. pulmonarius	Baggio et al., 2012
Polysaccharide ( $\alpha$ y $\beta$ -glucan)	Immunomodulator	P. albidus	Castro-Alves., 2017
Polysaccharide (β-glucan)	Antitumor	P. eryngii	Al-Saffar et al., 2020
Polysaccharide (Pleuran)	Antioxidant	P. ostreatus	Bobek & Galbavy, 2001
Polysaccharide	Immunomodulator	P. nebrodensis	Cui et al., 2015
Polysaccharide	Immunomodulator	P abieticola	Pan et al., 2022
Polysaccharide-protein	Anticancer, Antioxidant	P. ostreatus	Mitra et al., 2013
Polysaccharide-protein	Antitumor	P. tuber-regium	Abdullah et al., 2024
Polysaccharide-peptide	Hypoglycemic	P. abalonus	Chen et al., 2015
Polysaccharide-peptide	Antioxidant	P. abalonus	Li et al., 2007
Polisacárido-péptido	Hepatoprotector	P. ostreatus	Abdel-Monem et al., 2020
Peptides	Antihypertensive	P. cornucopiae	Jang et al., 2011
Péptidos	Antitumoral	P. eryngii	Sun et al., 2017
Lectin	Antiviral	P. citrinopileatus	Li et al., 2008
Lectin	Antiviral	P. citrinopileatus	Hassan et al., 2015
Lectin	Antibacterial	P. flabellatus	Murugesan & Gunasagaran, 2021
Lectin	Atitumor	P. ostreatus	Kamel et al., 2021
Terpenes	Anti-inflammatory, Antitumor	P. cornucopiae	Wang et al., 2013
Linoleic acid	Anti-nematode	P. ostreatus	Satou et al., 2008
Fatty acids	Antibacterial	P. eous	Suseem & Saral, 2013
Fatty acids	Anti-nematode	P. djamor	Pineda-Alegrí et al., 2017
Fatty acids	Hypoglycemic	P. florida	Madaan et al., 2022
Ergosterol	Antihypercholesterolemic	P. ostreatus	Dissanayake et al., 2009
Ergosterol	Antifungal	P. cystidiosus	Menikpurage et al., 2009
Ergosterol	Antiamoebic	P. ostreatus	Meza-Menchaca et al., 2015
Ergosterol	Antitumor	P. ostreatus	Meza-Menchaca et al., 2020
Phenolic compounds	Antioxidant	P. citrinopileatus	Lee et al., 2007
Phenolic acids, flavonoids	Antioxidant, Anti-inflammatory	P. eryngii	Lin et al., 2014
Phenolic compounds	Anti-inflammatory	P. pulmonarius	Nguyen et al., 2016
Flavonoids	Antioxidant	P. ostreatus	Beltrán-Delgado et al., 2021
Flavonoids, phenols	Antioxidant, Antimicrobial	P. ostreatus, P. djamor	Martínez-Flores et al., 2021
Phenolic compounds	Anti-inflammatory	P. pulmonarius	Amirullah et al., 2021
Ribonuclease enzyme	Antiproliferative	P. djamor	Wu et al., 2010
Lovastatin	Antihypercholesterolemic	P. ostreatus	Alam et al., 2011
Lovastatin	Antihypercholesterolemic	P. ostreatus	Ramakrishnan et al., 2017

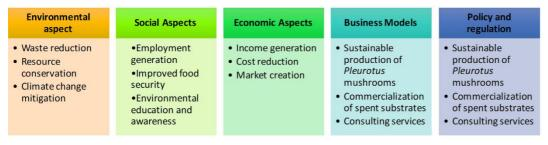


Figure 5. Circular economy approach using mushroom biotechnology.

### 7. Current and future challenges

The genus *Pleurotus*, being a cosmopolitan fungus with nutritional properties, has gained importance in recent decades for use in various fields. As we have seen in previous chapters, its value can be exploited in areas such as food, medicine, industry, agriculture, and the environment. But to achieve its full valorization, it is necessary to carry out research to know the bioactive properties with antioxidant, anti-inflammatory and antimicrobial action of the genus *Pleurotus* and its potential to be used as an ingredient in the production of functional foods, for example: dietary supplements, capsules or powders, enrichment of beverages or food. As well as in the production of drugs to treat chronic diseases, such as cancer, diabetes and cardiovascular diseases. Conduct clinical studies to demonstrate the efficacy and safety of Pleurotus as a nutraceutical. To achieve the above, it is necessary to develop technologies that increase its cultivation and largescale production. To allow its processing and transformation into high value-added products. And to exploit the biochemical properties of the enzymes produced by the fungus to apply them in the production of biofuels, bioplastics and other chemical products. Another under-researched property is its possible activity as an antagonist of pests and diseases of agricultural interest, so it represents an opportunity to investigate its potential to be used as a biological control agent and for this purpose. It is necessary to review protocols on its mode of action and the types of metabolites that may be involved. Although the *Pleurotus* genus represents an opportunity for different areas of the industry, it is necessary to develop strategies for the promotion and commercialization of products derived from these fungi. Generate regulations and standards that allow the production and commercialization of the different products. In addition, to ensure that the production of food and medicines is of high quality and safe. Manage for companies to invest in research and development, as well as to improve the productivity and quality of products derived from the *Pleurotus* genus. Finally, it is necessary to look at *Pleurotus* mushroom cultivation as an opportunity to generate a sustainable process and incorporate the process into a circular economy, as environmental, social and economic benefits can be generated. This can be achieved thanks to the use of agro-industrial substrates as a support for mushroom growth, and subsequently the spent substrate can be used as compost or organic fertilizer. Reduction of the amount of waste that ends up in landfills and causes environmental problems by reducing the amount of methane produced. **Figure 5** shows the aspects to be considered to generate a circular economy model in the cultivation of *Pleurotus* mushrooms.

### 8. Conclusions

The cultivation of *Pleurotus* mushrooms offers a unique opportunity to generate a sustainable and circular process, with environmental, social and economic benefits. The most important aspects to consider for future research and development are: The use of agro-industrial substrates and the reuse of spent substrate as compost or organic fertilizer. Achieving waste reduction and minimization of methane production with its cultivation. Generate more sustainable and environmentally friendly production models. To bet on research and development of new applications and products derived from Pleurotus fungi. As well as establishing mechanisms to promote the circular economy and sustainability in the production of food and medicines from these fungi. In the future, Pleurotus mushroom cultivation is likely to become a leading industry in the production of sustainable food and medicine, and to play an important role in reducing the environmental footprint of agriculture and the food industry.

#### Acknowledgments

To the National Council of Humanities, Science and Technology for the scholarship 2022- 000018-02NACF-02342 granted to student Luis Alberto Mastranzo Pérez, CVU number 1237763, for his Master's studies in Biotechnology. As well as to the Polytechnic University of Pachuca for the facilities and support granted for the development of research projects of the Academic Body Management of Sustainable Agrobiotechnological Systems.

### Authors' contributions

L. A. Mastranzo-Pérez: Investigation, Writing. E. M. Hernández-Domínguez, M. P. Falcón-León: Resources, Supervision, Formal analysis, Investigation, Writing. J. Álvarez-Cervantes: Investigation, Writing-review & editing.

#### Conflict of interest

The authors declare that they have no conflicts of interest. All authors collaborated in the search for information and in the writing of this review and approved their participation and the order in which they are listed. Finally, together, they assume all responsibility for this publication.

#### ORCID

L. A. Mastranzo-Pérez D https://orcid.org/0009-0008-5396-7609 E. M. Hernández-Domínguez D https://orcid.org/0000-0002-0175-6307 M.P. Falcón-León D https://orcid.org/0000-0002-4655-3642 J. Álvarez-Cervantes D https://orcid.org/0000-0002-0379-5588

### References

- Abd, E. H., Abou-Zeid, A. M., Mostafa, A. A., & Arif, D. M. (2019). Biodegradation of textile dyes waste water by *Pleurotus eryngii*. *Delta Journal of Science*, 40(1), 88-100. https://doi.org/10.21608/djs.2019.139218
- Abdel-Monem, N. M., El-Saadani, M. A., Daba, A. S., Saleh, S. R., Aleem, E. (2020). Exopolysaccharide-peptide complex from oyster mushroom (*Pleurotus ostreatus*) protects against hepatotoxicity in rats. *Biochemistry and Biophysics Reports, 24*, 100852. https://doi.org/10.1016/j.bbrep.2020.100852
- Abdullah, E., Amirullah, N.A., Vijayan, H., Abd Rashid, N., Abdullah, N., & Abidin, N. Z. (2024). Chemopreventive role of proteins and polysaccharides from *Pleurotus tuber-regium. Food Bioscience*, 60, 104311. https://doi.org/10.1016/j.fbio.2024.104311
- Abou, F. S., El, S. Z., Sassine, Y. N. (2023). *Pleurotus ostreatus* Grown on agro-industrial residues: studies on microbial contamination and shelf-life prediction under different packaging types and storage temperatures. *Foods*, 12(3), 524. https://doi.org/10.3390/foods12030524
- Adenipekun, I. O., & Fasidi, C. O. (2023). Effect of Crude Engine Oil and Aromatic Fractions of *Pleurotus Pulmonarius* Fries (Quelet). *Applied Science and Biotechnology Journal for Advanced Research*, 2(2), 13-17. https://doi.org/10.31033/abjar.2.2.3
- Adline, A. E., Chinakwe, E. C., & Nwogwugwu, U. N. (2021). Screening of microbial isolates from petroleum effluent polluted site and optimization of culture conditions for cellulase production. J Environ Anal Toxicol, 11(S5), 003.
- Ahmed, M., Abdullah, N., & Nuruddin, M. M. (2016). Yield and nutritional composition of oyster mushrooms: an alternative nutritional source for rural people. *Sains Malaysiana*, 45(11), 1609-1615.
- Ahmed, S., Kadam, J., Mane, V., Patil, S., & Mmv, B. (2008). Biological efficiency and nutritional contents of *Pleurotus florida* (Mont.) singer cultivated on different agro-wastes. *Nature Sci*, 7(1), 44–48.
- Al-Saffar, A. Z., Hadi, N. A., Khalaf, H. M., & Prof, A. (2020). Antitumor activity of β-glucan extracted from *Pleurotus eryngii*. *Indian Journal* of Forensic Medicine & Toxicology, 14(3), 2493.
- Alam, N., Amin, R., Khan, A., Hossain, S., & Khan, L. A. (2007). Nutritional analysis of dietary mushroom-*Pleurotus florida* Eger and *Pleurotus* sajor-caju (Fr.) singer. Bangladesh J. Mushroom, 1(2), 1-7.
- Alam, N., Yoon, K. N., Lee, T. S., & Lee, U. Y. (2011). Hypolipidemic Activities of dietary *Pleurotus ostreatus* in hypercholesterolemic rats. *Mycobiology*, 39(1), 45–51. https://doi.org/10.4489/MYCO.2011.39.1.045
- Amirullah, N. A., Abidin, N. Z., Abdullah, N., & Manickam, S. (2021). Application of ultrasound towards improving the composition of phenolic compounds and enhancing in vitro bioactivities of *Pleurotus pulmonarius* (Fr.) Quél extracts. *Biocatalysis and Agricultural Biotechnology*, 31, 101881. https://doi.org/10.1016/j.bcab.2020.101881

- Amit, K. M., Vinny, J., & Utkarsh, S. R. (2020). Cultivation techniques of oyster mushroom (*Pleurotus* sp). En: Research trends in food technology and nutrition. Edited by: Rashmi Shukla. AkiNik Publications. Nueva Delhi, India. 93 – 98 pp.
- Atiwesh, G., Parrish, C. C., Banoub, J., & Le, T-AT. (2022). Lignin degradation by microorganisms: A review. *Biotechnol. Prog.* 38(2), e3226. https://doi.org/10.1002/btpr.3226
- Baggio, C. H., Freitas, C. S., Marcon, R., Werner, M. F. P., Rae, G. A., & Smiderle, F. R. (2012). Antinociception of β-D-glucan from *Pleurotus pulmonarius* is possibly related to protein kinase C inhibition. *Int. J. Biol. Macromol*, *50*, 872-877.
- Beltrán-Delgado, Y., Morris Quevedo, H., Domínguez, O. D., Batista Corbal, P., & Llauradó Maury, G. (2021). Composición micoquímica y actividad antioxidante de la seta *Pleurotus ostreatus* en diferentes estados de crecimiento. *Acta Biológica Colombiana*, 26(1), 89-98. https://doi.org/10.15446/abc.v26n1.84519
- Beltrán-Delgado, Y., Morris-Quevedo, H., Llauradó-Maury, G., Bermúdez-Savón, R. C., & García-Oduardo, N. (2020). Procedimientos para la producción de setas del género *Pleurotus* con potencial aplicación farmacológica. *Revista Cubana de Química*, 32(2), 245-261.
- Bermúdez-Savón, R. C., García-Oduardo, N., Aguilera-Rodríguez, I. A., & Mendoza-Montero, Y. (2023). Biodegradación de residuos lignocelulósicos secundarios por *Pleurotus* spp. *Tecnología Química*, 43(1), 157-172.
- Bhatnagar, A., Tamboli, E., & Mishra, A. (2021). Wastewater treatment and Mycoremediation by *P. ostreatus* mycelium. *IOP Conference Series: Earth and Environmental Science*, 775(1), 012003. https://doi.org/10.1088/1755-1315/775/1/012003
- Bobek, P., & Galbavy, S. (2001). Effect of pleuran (beta-glucan from *Pleurotus ostreatus*) on the antioxidant status of the organism and on dimethylhydrazine-induced precancerous lesions in rat colon. *British Journal of Biomedical Science*, 58(3),164.
- Bonciu, E. (2020). Aspects of the involvement of biotechnology in functional food and nutraceuticals. *Agronomy Journal*, 63(2), 261-266.
- Carrasco-González, J. A., Serna-Saldívar, S. O., & Gutiérrez-Uribe, J. A. (2017). Nutritional composition and nutraceutical properties of the *Pleurotus* fruiting bodies: potential use as food ingredient. *Journal* of Food Composition and Analysis, 58, 69-81. https://doi.org/10.1016/j.jfca.2017.01.016
- Castro-Alves, V. C., Gomes, D., Menolli, N., Jr Sforça, M. L., & Nascimento, J. R. (2017). Characterization and immunomodulatory effects of glucans from *Pleurotus albidus*, a promising species of mushroom for farming and biomass production. *International journal of biological macromolecules*, 95, 215–223. https://doi.org/10.1016/j.ijbiomac.2016.11.059
- Cruz-Ornelas, R., Sánchez-Vázquez, J. E., Amaya-Delgado, L., Guillén-Navarro, K., & Calixto-Romo, A. (2019). Biodegradation of NSAIDs and their effect on the activity of ligninolytic enzymes from *Pleurotus djamor. 3 Biotech, 9*(10), 373. https://doi.org/10.1007/s13205-019-1904-4
- Cui, H. Y., Wang, C. L., Wang, Y. R., Li, Z. J., & Zhang, Y. N. (2015). The polysaccharide isolated from *Pleurotus nebrodensis* (PN-S) shows immune-stimulating activity in RAW264.7 macrophages. *Chin. J. Nat. Med*, *13*, 355-360.
- Cuzcano-Ruiz, A., Reyes-López, A., Nieto-Juárez, J., & Collantes-Díaz, I. (2020). Estudio de los fitoconstituyentes de *Pleurotus ostreatus* cultivado en residuos de pulpa de café. *Tecnia*, *30*(2), 64-68. https://dx.doi.org/10.21754/tecnia.v30i2.806
- Chen, R. R., Liu, Z. K., Liu, F., Ng, T. B. (2015). Antihyperglycaemic mechanisms of an aceteoside polymer from rose flowers and a polysaccharide-protein complex from abalone mushroom. *Natural product research*, 29(6), 558–561. https://doi.org/10.1080/14786419.2014.952230
- Chun, S., Chambers, E. I. V., & Han, I. (2020). Development of a sensory flavor lexicon for mushrooms and subsequent characterization of fresh and dried mushrooms. *Foods*, 9(8), 980. https://doi.org/10.3390/foods9080980

- Daliu, P., Santini, A., & Novellino, E. (2019). From pharmaceuticals to nutraceuticals: bridging disease prevention and management. *Expert Review of Clinical Pharmacology*, *12*(1), 1–7. https://doi.org/10.1080/17512433.2019.1552135
- De Obeso, F. V. A., & Scheckhuber, C. Q. (2021). From past to present: biotechnology in México using algae and fungi. *Plants*, 10(11), 2530. https://doi.org/10.3390/plants10112530
- Diamantopoulou, P. A., & Philippoussis, A. N. (2015). Cultivated mushrooms: preservation and processing. En: Handbook of vegetable preservation and processing. Editado por: Hui YH, Özgül Evranuz E. CRC Press Editors, segunda edición. Florida, Estados Unidos de América. 495-526 pp. https://doi.org/10.1201/b19252-26
- Dimopoulou, M., Kolonas, A., Mourtakos, S., Androutsos, O., & Gortzi, O. (2022). Nutritional composition and biological properties of sixteen edible mushroom species. *Applied Sciences*, 12(16), 8074. https://doi.org/10.3390/app12168074
- Dissanayake, D., Abeytunga, T., Vasudewa, N. S., & Ratnasooriya, W. (2009). Inhibition of lipid peroxidation by extracts of *Pleurotus* ostreatus. *Pharmacognosy Magazine*, 4(19), 266-271.
- Effiong, M. E., Umeokwochi, C. P., Afolabi, I. S., & Chinedu, S. N. (2024). Assessing the nutritional quality of *Pleurotus ostreatus* (oyster mushroom). *Frontiers in nutrition*, *10*, 1279208. https://doi.org/10.3389/fnut.2023.1279208
- El Enshasy, H., Agouillal, F., Mat, Z., Malek, R. A., Hanapi, S. Z., Leng, O. M., Dailin, D. J., & Sukmawati, D. (2019). *Pleurotus ostreatus*: A biofactory for lignin-degrading enzymes of diverse industrial applications. In: Recent Advancement in White Biotechnology Through Fungi. Fungal Biology. Yadav, A., Singh, S., Mishra, S., Gupta, A. (eds) Springer, Cham. https://doi.org/10.1007/978-3-030-25506-0\_5
- El-Ramady, H., Abdalla, N., Fawzy, Z., Badgar, K., Llanaj, X., Törős, G., Hajdú, P., Eid, Y., & Prokisch, J. (2022). Green biotechnology of oyster mushroom (*Pleurotus ostreatus*): a sustainable strategy for myco-remediation and bio-fermentation. *Sustainability*, 14(6), 3667. https://doi.org/10.3390/su14063667
- Elattar, A. M., Hassan, S., & Awd-Allah, S. F. A. (2019). Evaluation of oyster mushroom (*Pleurotus ostreatus*) cultivation using different organic substrates. *Alexandria Science Exchange Journal*, 40, 427-440. https://doi.org/10.21608/asejaiqjsae.2019.49370
- Espinosa-Páez, E., Hernández-Luna, C. E., Longoria-García, S., Martínez-Silva, P. A., Ortiz-Rodríguez, I., Villarreal-Vera, M. T., & Cantú-Saldaña, C. M. (2021). *Pleurotus ostreatus*: A potential concurrent biotransformation agent/ingredient on development of functional foods (cookies). *LWT*, *148*, 111727. https://doi.org/10.1016/j.lwt.2021.111727
- Ferrera, C. R., Lara, H. M. E., & Sánchez, V. J. E. (2007). El género *Pleurotus* y su capacidad de crecer en medios de cultivo y suelo con diferentes concentraciones de petróleo. In: El cultivo de setas *Pleurotus* spp. en México. Edited by: Sánchez VJE, Martínez CD, Mata G y Leal LH. El Colegio de la Frontera Sur. Tapachula, Chiapas, México. 281 – 293 pp.
- Gaitán-Hernández, R., Salmones, D., Pérez, M. R., & Mata, G. (2002). Manual práctico del cultivo de setas. Aislamiento, siembra y producción. Instituto de Ecología, A.C. Xalapa, Veracruz, México. 1-57 pp.
- Galappaththi, M. C. A., Dauner, L., Madawala, S., & Karunarathna, S. C. (2021). Nutritional and medicinal benefits of Oyster (*Pleurotus*) mushrooms: a review. *Fungal Biotec*, 1(2), 65–87. https://doi.org/10.5943/FunBiotec/1/2/5
- Gomes, C. R. C., Brugnari, T., Bracht, A., Peralta, R. M., & Ferreira, I. C. F. R. (2016). Biotechnological, nutritional and therapeutic uses of *Pleurotus* spp. (Oyster mushroom) related with its chemical composition: A review on the past decade findings. *Trends in Food Science* & *Technology*, 50, 103-117. https://doi.org/10.1016/j.tifs.2016.01.012
- Gomes, T. G., Hadi, S. I. I. A., de Aquino Ribeiro, J. A., Segatto, R., Mendes, T. D., Helm, C. V., & de Siqueira F. G. (2022). Phorbol ester biodegradation in Jatropha curcas cake and potential as a substrate for enzyme and *Pleurotus pulmonarius* edible

mushroom production. *Biocatalysis and Agricultural Biotechnology, 45,* 102498. https://doi.org/10.1016/j.bcab.2022.102498

- González-Tijera, M., Mata, G., Trigos, Á., & Salmones, D. (2024). Production of the "maguey mushroom" Pleurotus agaves on formulated substrates. *Scientia Fungorum*, 55, e1466. https://doi.org/10.33885/sf.2024.55.1466
- Grabarczyk, M., Mączka, W., Wińska, K., & Uklańska-Pusz, C. (2019). Mushrooms of the *Pleurotus* genus–properties and application. *Biotechnology and Food Science*, 83(1), 13-30. https://doi.org/10.34658/bfs.2019.83.1.13-30
- Gupta, E., & Pragya, M. (2021). Functional Food with Some Health Benefits, So Called Superfood: A Review. *Current Nutrition & Food Science*, 17(2), 144-166. https://doi.org/10.2174/1573401316999200717171048
- Guzmán, G. (2000). Genus Pleurotus (Jacq.: Fr.) P. Kumm (Agaricomycetideae): Diversity, taxonomic problems cultural and traditional medicinal uses. The International Journal of Medicinal Mushrooms, 2, 95-123. https://doi.org/10.3390/su14063667
- Hadibarata, T., Kristanti, R. A., Bilal, M., Al-Mohaimeed, A. M., Chen, T. W., & Lam, M. K. (2022). Microbial degradation and transformation of benzo[a]pyrene by using a white-rot fungus Pleurotus eryngii F032. *Chemosphere*, 307(3), https://doi.org/10.1016/j.chemosphere.2022.136014
- Hassan, M. A. A., Rouf, R., Tiralongo, E., May, T. W., & Tiralongo, J. (2015). Mushroom lectins: specificity, structure and bioactivity relevant to human disease. *Int. J. Mol. Sci.*, 16(4), 7802-7838. https://doi.org/10.3390/ijms16047802
- Hu, Y., Mortimer, P. E., Hyde, K. D., Kakumyan, P., & Thongklang, N. (2021). Mushroom cultivation for soil amendment and bioremediation. *Circular Agricultural Systems*, 1, 11. https://doi.org/10.48130/CAS-2021-0011
- Huo, J., Zhang, M., Wang, D. S., Mujumdar, A., Bhandari, B., & Zhang, L. (2023). New preservation and detection technologies for edible mushrooms: a review. J Sci Food Agric, 103(7), 3230-3248. https://doi.org/10.1002/jsfa.12472
- Ijeh, I. I., Okwujiako, I. A., Nwosu, P. C., & Nnodim, H. I. (2009). Phytochemical composition of *Pleurotus* tuber regium and effect of its dietary incorporation on body /organ weights and serum triacylglycerols in albino mice. *J. Med. Plants Res*, 3(11), 939–943.
- Illuri, R., E, M., K, M., R, S. B., P, P., Nguyen, V. H., Bukhari, N. A., & Hatamleh, A. (2022). Bio-prospective potential of *Pleurotus djamor* and *Pleurotus florida* mycelial extracts towards Gram positive and Gram negative microbial pathogens causing infectious disease. *J Infect Public Health*, 15(2), 297-306. https://doi.org/10.1016/j.jiph.2021.10.012
- Jacinto-Azevedo, B., Valderrama, N., Henríquez, K., Aranda, M., & Aqueveque, P. (2021). Nutritional value and biological properties of chilean wild and commercial edible mushrooms. *Food Chem*, 356, 129651. https://doi.org/10.1016/j.foodchem.2021.129651
- Jang, J. H., Jeong, S. C., Kim, J. H., Lee, Y. H., Ju, Y. C., & Lee, J. S. (2011). Characterisation of a new antihypertensive angiotensin lconverting enzyme inhibitory peptide from *Pleurotus cornucopiae*. *Food Chemistry*, 127(2), 412-418. https://doi.org/10.1016/j.foodchem.2011.01.010
- Jegadeesh, R., Lakshmanan, H., Kab-Yeul, J., Sabar, V., & Raaman, N. (2018). Cultivation of pink oyster mushroom *Pleurotus djamor* var. roseus on various agro-residues by low cost technique. *J. Mycopathol. Res*, 56(3), 213-220.
- Juárez-Hernández, E., Pérez-Zavala, M., Román-Reyes, M., Barboza-Corona, J. E., & Macias, K. (2023). Overview of *Pleurotus* spp., edible fungi with various functional properties. *International Food Research Journal*, 30(5), 1074-1092. https://doi.org/10.47836/ifrj.30.5.01
- Kamakshi, S., Lakshmi, A., Jenavio, B. R., Siva, R., & Lakshmanan, G. (2024). Antibacterial and photo dye degradative ability of copper oxide nanoparticles from *Pleurotus cystidiosus*. *Nano Express*, 5, 025029. https://doi.org/10.1088/2632-959X/ad560f
- Kamel, I. M., Khalil, N. M., Atalla, S. M., & Seleem, S. S. (2021). Purification, molecular and biochemical characterization and biological

applications of hemagglutinating lectin with anticancer activities from *Pleurotus ostreatus*. *Plant Archives*, 27(1), 416-431.

- Kortei, N. K., & Wiafe-Kwagyan, M. (2015). Comparative appraisal of the total phenolic content, flavonoids, free radical scavenging activity and nutritional qualities of *Pleurotus ostreatus* (EM-1) and *Pleurotus eous* (P-31) cultivated on rice (*Oryzae sativa*) straw in Ghana. J Adv Biol Biotechnol, 3(4), 153–164.
- Kumar, K. (2020). Nutraceutical potential and processing aspects of oyster mushrooms (*Pleurotus* species). *Current Nutrition & Food Science*, 16(1), 3-14. https://doi.org/10.2174/1573401314666181015111724
- Kumar, V. V., Venkataraman, S., Kumar, P. S., George, J., Rajendran, D. S., Shaji, A., & Rathankumar, A. K. (2022). Laccase production by *Pleurotus ostreatus* using cassava waste and its application in remediation of phenolic and polycyclic aromatic hydrocarbon-contaminated lignocellulosic biorefinery wastewater. *Environmental Pollution*, 309, 119729. https://doi.org/10.1016/j.envpol.2022.119729
- Lee, Y. L., Huang, G. W., Liang, Z. C., & Mau, J. L. (2007). Antioxidant properties of three extracts from *Pleurotus citrinopileatus*. *LWT-Food Science and Technology*, 40(5), 823-833. https://doi.org/10.1016/j.lwt.2006.04.002
- Leo, V. V., Passari, A. K., Muniraj, I. K., Uthandi, S., Hashem, A., Abd Allah, E. F., & Singh, B. P. (2019). Elevated levels of laccase synthesis by *Pleurotus pulmonarius* BPSM10 and its potential as a dye decolorizing agent. *Saudi Journal of Biological Sciences*, 26(3), 464-468. https://doi.org/10.1016/j.sjbs.2018.10.006
- Li, L., Ng, T. B., Song, M., Yuan, F., Liu, Z. K., Wang, C. L., Jiang, Y., Fu, M., & Liu, F. (2007). A polysaccharide-peptide complex from abalone mushroom (*Pleurotus abalonus*) fruiting bodies increases activities and gene expression of antioxidant enzymes and reduces lipid peroxidation in senescence-accelerated mice. *Applied microbiology and biotechnology*, 75(4), 863–869. https://doi.org/10.1007/s00253-007-0865-4
- Li, Y. R., Liu, Q. H., Wang, H. X., & Ng, T. B. (2008). A novel lectin with potent antitumor, mitogenic and HIV-1 reverse transcriptase inhibitory activities from the edible mushroom *Pleurotus citrinopileatus*. *Biochim Biophys Acta*, *1780*(1), 51-7. https://doi.org/10.1016/j.bbagen.2007.09.004
- Lin, J. T., Liu, C. W., Chen, Y. C., Hu, C. C., Juang, L. D., Shiesh, C. C., & Yang, D. J. (2014). Chemical composition, antioxidant and antiinflammatory properties for ethanolic extracts from *Pleurotus eryngii* fruiting bodies harvested at different time. *LWT*, 55, 374– 382.
- Maadani Mallak, A., Lakzian, A., Khodaverdi, E., Haghnia, G. H., & Mahmoudi, S. (2020). Effect of *Pleurotus ostreatus* and *Trametes versicolor* on triclosan biodegradation and activity of laccase and manganese peroxidase enzymes. *Microbial pathogenesis*, 149, 104473. https://doi.org/10.1016/j.micpath.2020.104473
- Madaan, S., Jabar, S. I. A., & Panda, B. P. (2022). Fatty acids of *Pleurotus florida* mushroom: Potential molecules for blood glucose control. *Food Bioscience, 46,* 101558. https://doi.org/10.1016/j.fbio.2022.101558
- Magamana, E., Melila, M., Kamou, H., Nadjombe, P., Agossou, K. E., & Guelly, K. A. (2023). Nutritional potential of two species of mushroom edible by the Tem and Kabyè peoples living along the alédjo wildlife Reserve: *P. tuber-regium* (Fr.) Fr and *C. platyphyllus* Heinem. Asian Journal of Food Research and Nutrition, 2(4), 462-475. https://journalajfm.com/index.php/AJFRN/article/view/70.
- Majesty, D., Ijeoma, E., Winner, K., & Prince, O. (2019). Nutritional, antinutritional and biochemical studies on the oyster mushroom, *Pleurotus ostreatus. EC Nutrition*, 14, 36-59.
- Martínez-Flores, H. E., Contreras-Chávez, R., & Garnica-Romo, M. G. (2021). Effect of extraction processes on bioactive compounds from *Pleurotus ostreatus* and *Pleurotus djamor*. their applications in the synthesis of silver nanoparticles. *J Inorg Organomet Polym*, 31, 1406–1418. https://doi.org/10.1007/s10904-020-01820-2
- Menikpurage, I. P., Abeytunga, D. T., Jacobsen, N. E., & Wijesundara, R. L. (2009). An oxidized ergosterol from *Pleurotus cystidiosus* active against anthracnose causing *Colletotrichum gloeosporioides*.

Mycopathologia, 167(3), 155–162. https://doi.org/10.1007/s11046-008-9158-4

- Meza-Menchaca, T., Poblete-Naredo, I., Albores-Medina, A., Pedraza-Chaverri, J., Quiroz-Figueroa, F. R., Cruz-Gregorio, A., & Trigos, Á. (2020). Ergosterol peroxide isolated from oyster medicinal mushroom, *Pleurotus ostreatus* (Agaricomycetes), potentially induces radiosensitivity in cervical cancer. *International Journal of Medicinal Mushrooms*, 22(11), 1109-1119. https://doi.org/10.1615/IntJMedMushrooms.2020036673
- Meza-Menchaca, T., Suárez-Medellín, J., Del Ángel-Piña, C., & Trigos, Á. (2015). The amoebicidal effect of ergosterol peroxide isolated from *Pleurotus ostreatus*. *Phytotherapy Research*, *29*(12), 1982-1986. https://doi.org/10.1002/ptr.5474
- Mitra, P., Khatua, S., & Acharya, K. (2013). Free radical scavenging and nos activation properties of water soluble crude polysaccharide from *Pleurotus ostreatus*. Asian journal of pharmaceutical and clinical research, 6(3), 67-70.
- Mohammadi-Sichani, M., Mazaheri Assadi, M., Farazmand, A., Kianirad, M., Ahadi, A. M., & Hadian-Ghahderijani, H. (2019). Ability of Agaricus bisporus, Pleurotus ostreatus and Ganoderma lucidum compost in biodegradation of petroleum hydrocarboncontaminated soil. Int. J. Environ. Sci. Technol, 16, 2313–2320 https://doi.org/10.1007/s13762-017-1636-0
- Morales-Flores, S., Cepeda-Negrete, J., Mata-Montes, G., Ángel-Hernández, A., Hernández-Ruiz, J., & Eric Ruiz-Nieto, J. (2022). In vitro molecular identification and characterization of *Pleurotus* spp. strains in guanajuato, México. *Agrociencia*, 52(2). https://doi.org/10.47163/agrociencia.v56i2.2780
- Mshandete, A. M., & Cuff, J. (2009). Cultivation of three types of indigenous Wild edible mushrooms: *Coprinus cinereus, Pleurotus flabellatus* and *Volvariella volvocea* on composted sisal decortications residue in Tanzania. *Afr. J. Biotechnol, 7*(24), 4551-4562.
- Muliyadi, S. A., Mulok, T., Hussain, N. H., & Nor, R. M. (2022). Bioremediation of textile wastewater using *Pleurotus pulmonarius*. *J Sustain Sci Management*, 17(2), 67-76.
- Murugesan, A. K., & Gunasagaran, K. S. (2021). Purification and characterization of a synergistic bioactive lectin from *Pleurotus flabellatus* (PFL-L) with potent antibacterial and in-vitro radical scavenging activity. *Analytical Biochemistry*, 635, 114450. https://doi.org/10.1016/j.ab.2021.114450
- Muswati, C., Simango, K., Tapfumaneyi, L., Mutetwa, M., & Ngezimana, W. (2021). The effects of different substrate combinations on growth and yield of oyster mushroom (*Pleurotus ostreatus*). *International Journal of Agronomy*, ID 9962285. https://doi.org/10.1155/2021/9962285
- Muzaffar, M., Rasool, F., Sofi, T. A., Shikari, A. B., Mir, S. A., & Lone, G. M. (2023). Morphological characterization of different *Pleurotus* species under Kashmir conditions. *Pharma Innovation*, 12(7), 3767-3770.
- Naraian, R., Kumari, S., & Gautam, R. L. (2018). Biodecolorization of brilliant green carpet industry dye using three distinct *Pleurotus* spp. *Environmental Sustainability*, 1, 141–148. https://doi.org/10.1007/s42398-018-0012-4
- Nguyen, T. K., Im, K. H., Choi, J., Shin, P. G., & Lee, T. S. (2016). Evaluation of antioxidant, anti-cholinesterase, and anti-inflammatory effects of culinary mushroom *Pleurotus pulmonarius*. *Mycobiology*, 44(4), 291-301. https://doi.org/10.5941/MYCO.2016.44.4.291
- Njoku, K. L., Yussuf, A., Akinola, M. O., Adesuyi, A. A., Jolaoso, A. O., & Adedokun, A. H. (2016). Mycoremediation of petroleum hydrocarbon polluted soil by *Pleurotus pulmonarius. Ethiopian Journal of Environmental Studies & Management, 9*(1), 865-875. https://doi.org/10.4314/ejesm.v9i1.6s
- Ogidi, C. O., Ubaru, A. M., Ladi-Lawal, T., Thonda, O. A., Aladejana, O. M., & Malomo, O. (2020). Bioactivity assessment of exopolysaccharides produced by *Pleurotus pulmonarius* in submerged culture with different agro-waste residues. *Heliyon*, 6(12), e05685. https://doi.org/10.1016/j.heliyon.2020.e05685
- Oyetayo, V. O., Ogidi, C. O., Bayode, S. O., & Enikanselu, F. F. (2021). Evaluation of biological efficiency, nutrient contents and

antioxidant activity of *Pleurotus pulmonarius* enriched with Zinc and Iron. *Indian Phytopathology, 74,* 901-910. https://doi.org/10.1007/s42360-021-00410-7

- Pan, M., Kong, F., Xing, L., Yao, L., Li, Y., Liu, Y., & Li, L. (2022). The structural characterization and immunomodulatory activity of polysaccharides from *Pleurotus abieticola* fruiting bodies. *Nutrients*, *14*(20), 4410. https://doi.org/10.3390/nu14204410
- Pilafidis, S., Diamantopoulou, P., Gkatzionis, K., & Sarris, D. (2022). Valorization of agro-industrial wastes and residues through the production of bioactive compounds by macrofungi in liquid state cultures: growing circular economy. *Applied Sciences*, *12*(22), 11426. https://doi.org/10.3390/app122211426
- Pineda-Alegría, J. A., Sánchez-Vázquez, J. E., Gonzalez-Cortazar, M., Zamilpa, A., López-Arellano, M. E., Cuevas-Padilla, E. J., & Aguilar-Marcelino, L. (2017). The edible mushroom *Pleurotus djamor* produces metabolites with lethal activity against the parasitic nematode *Haemonchus contortus*. *Journal of Medicinal Food*, 20(12), 1184-1192. https://doi.org/10.1089/jmf.2017.003
- Rai, R. D., & Arumuganathan, T. (2008). Post harvest technology of mushrooms. National Research Centre for Mushroom. Chambaghat, Solan, India. 16-49 pp.
- Rajarathnam, S., Bano, Z., & Miles, PG. (1987). Pleurotus mushrooms. Part I A. morphology, life cycle, taxonomy, breeding, and cultivation. CRC Critical Reviews in Food Science and Nutrition, 26(2), 157–223. https://doi.org/10.1080/10408398709527465
- Ramakrishnan, M., Dubey, C., Tulasi, V., Kislai, P., & Manohar, N. (2017). Investigation of lovastatin, the anti-hypercholesterolemia drug molecule from three oyster mushroom species. *International Journal of Biomedical and Clinical Sciences*, 2(4), 26-31.
- Raman, J., Kab-Yeul, Jang., Youn-Lee, Oh., Minji, Oh., Ji-Hoon, Im., Hariprasath, L., & Vikineswary, S. (2021). Cultivation and nutritional value of prominent *Pleurotus* spp.: an overview. *Mycobiology*, 49(1), 1-14. https://doi.org/10.1080/12298093.2020.1835142
- Ritota, M., & Manzi, P. (2019). *Pleurotus* spp. Cultivation on different agri-food by-products: example of biotechnological application. *Sustainability*, *11*(18), 5049. https://doi.org/10.3390/su11185049
- Rojas, J. S., Lopera, V. J. S., Uribe, O. A., Correa, P. S., Perilla, H. N., & Marín, C. J. S. (2015). Consumo de nutracéuticos, una alternativa en la prevención de las enfermedades crónicas no transmisibles. *Biosalud*, 14(2), 91-103. https://doi.org/10.17151/biosa.2015.14.2.9
- Roshandel, F., Saadatmand, S., Iranbakhsh, A., & Ardebili, A. O. (2021). Mycoremediation of oil contaminant by *Pleurotus florida* (P. Kumm) in liquid culture. *Fungal Biology*, *125*(9), 667-678. https://doi.org/10.1016/j.funbio.2021.04.002
- Royse, D. J., & Sánchez, J. E. (2017). Producción mundial de setas *Pleurotus* spp. con énfasis en países iberoamericanos. In: La biología, el cultivo y las propiedades nutricionales y medicinales de las setas *Pleurotus* spp. Edited by: Sánchez JE, Royse DJ. El Colegio de la Frontera Sur. San Cristóbal de Las Casas, Chiapas, México. 17-25 pp.
- Sá, H., Michelin, M., Silvário, S. C., Maria de Lourdes, T. M., Silva, A. R., Pereira, L., & Silva, B. (2024). *Pleurotus ostreatus* and *Lentinus sajor-caju* laccases for sulfamethoxazole biotransformation: Enzymatic degradation, toxicity and cost analysis. *Journal of Water Process Engineering*, 59, 104943. https://doi.org/10.1016/j.jwpe.2024.104943
- Sadiq, S., Mahmood-ul-Hassan, M., Rafiq, N., & Ahad, K. (2019). Spent mushroom compost of *Pleurotus ostreatus*: a tool to treat soil contaminated with endosulfan. *Compost Science & Utilization*, 27(4), 193-204. https://doi.org/10.1080/1065657X.2019.1666067
- Salmones, D. (2017). Pleurotus djamor, un hongo con potencial aplicación biotecnológica para el neotrópico. Revista mexicana de micología, 46, 73-85.
- Sardar, H., Anjum, M. A., Hussain, S., Ali, S., Shaheen, M. R., Ahsan, M., Ejaz, S., Ahmad, K. S., Naz, S., & Shafique, M. (2022). Deciphering the role of moringa leaf powder as a supplement in the cottonwaste substrate for the growth and nutrition of king oyster mushroom. *Sci. Hortic, 293*, 110694. https://doi.org/10.1016/j.scienta.2021.110694

- Satou, T., Kaneko, K., Li, W., & Koike, K. (2008). The toxin produced by *Pleurotus ostreatus* reduces the head size of nematodes. *Biological* and *Pharmaceutical Bulletin*, 31(4), 574-576. https://doi.org/10.1248/bpb.31.574
- Sekan, A. S., Myronycheva, O. S., Karlsson, O., Gryganskyi, A. P., & Yaroslav, B. (2019). Green potential of *Pleurotus* spp. in biotechnology. Green potential of *Pleurotus* spp. in biotechnology. *PeerJ*, 29(7), e6664. https://doi.org/10.7717/peerj.6664
- Sen, P., Kosre, A., Deepali, C. N. K., & Jadhav, S. K. (2021). Nutrients and Bioactive compounds of *Pleurotus ostreatus* mushroom. *A Journal* of *Alumni Association of Biotechnology*, 3(2), 8-12.
- Silva, S. O., da Costa, S. M. G., & Clemente, E. (2002). Chemical composition of *Pleurotus pulmonarius* (Fr.) Quel. substrates and residue after cultivation. *Braz Arch Biol Technol*, 45(4), 531–535.
- Silveira, R. M. B., Monereo, M. S., & Molina, B. B. (2003). Alimentos funcionales y nutrición óptima. ¿cerca o lejos? *Rev. Esp. Salud Pública*, 77(3), 317-331.
- Singh, M., Kamal, S., & Sharma, V. P. (2021). Status and trends in world mushroom production-III-World production of different mushroom species in 21st Century. *Mushroom Research*, 29(2).
- Singh, M., Singh, V. (2011). Yield performance and nutritional analysis of *Pleurotus citrinopileatus* on different agrowastes and vegetable wastes. Conference: 7th International Conference on Mushroom Biology and Mushroom Products, 1, 385-392.
- Singh, M. P., Vishwakarma, S. K., & Srivastava, A. K. (2013). Bioremediation of direct blue 14 and extracellular ligninolytic enzyme production by white rot fungi: *Pleurotus* spp. *BioMed Research* International, ID 180156, 4. https://doi.org/10.1155/2013/180156
- Smiderle, F. R., Olsen, L. M., Carbonero, E. R., Marcon, R., Baggio, C. H., Freitas, C. S., Santos, A. R. S., Torri, G., Gorin, P. A. J., & Iacomini, M. (2008). A 3-O-methylated mannogalactan from *Pleurotus pulmonarius*: structure and antinociceptive effect. *Phytochemistry*, 69(15), 2731-2736. https://doi.org/10.1016/j.phytochem.2008.08.006
- Sneha, M., Sanket, R., Niraj, K., & Namdeo, S. (2022). Overview of nutraceuticals. Asian Journal of Pharmaceutical Research, 12(1), 61-70. https://doi.org/10.52711/2231-5691.2022.00010
- Šrédlová, K., Škrob, Z., Filipová, A., Mašín, P., Holecová, J., & Cajthaml, T. (2020). Biodegradation of PCBs in contaminated water using spent oyster mushroom substrate and a trickle-bed bioreactor. *Water research*, 170, 115274. https://doi.org/10.1016/j.watres.2019.115274
- Sun, Y., Hu, X., & Li, W. (2017). Antioxidant, antitumor and immunostimulatory activities of the polypeptide from *Pleurotus eryngii* mycelium. *International journal of biological macromolecules*, 97, 323-330. https://doi.org/10.1016/j.ijbiomac.2017.01.043
- Suseem, S. R., & Saral, M. (2013). Analysis on total antioxidant activity of *Pleurotus eous* mushroom correlated to its phenolic and flavonoid content. *Int. J. Drug Dev. Res, 5*(1), 174-178.
- Teniou, S., Bensegueni, A., Hybertson, B. M., Gao, B., Bose, S. K., McCord, J. M., Chovelon B, Bensouici, C., Boumendjel, A., & Hininger-Favier, I. (2022). Biodriven investigation of the wild edible mushroom *Pleurotus eryngii* revealing unique properties as functional food. *Journal of Functional Foods*, 89, 104965. https://doi.org/10.1016/j.jff.2022.104965
- Torres-Martínez, B. M., Vargas-Sánchez, R. D., Torrescano-Urrutia, G. R., Esqueda, M., Rodríguez-Carpena, J. G., Fernández-López, J., Perez-Álvarez, J. A., & Sánchez-Escalante, A. (2022). *Pleurotus genus* as a potential ingredient for meat products. *Foods*, 11(6), 779. https://doi.org/10.3390/foods11060779
- Valencia del Toro, G., & Garín, A. M. E. (2017). Otras propiedades medicinales y funcionales de las setas *Pleurotus* spp. In: La biología, el cultivo y las propiedades nutricionales y medicinales de las setas *Pleurotus* spp. Edited by: Sánchez JE y Royse DJ. El Colegio de la Frontera Sur. San Cristóbal de las Casas, Chiapas, México. 241-257 pp.

- Velázquez-De Lucio, B. S., Téllez-Jurado, A., Hernández-Domínguez, E. M., Tovar-Jiménez, X., Castillo-Ortega, L. S., Mercado-Flores, Y., & Álvarez-Cervantes, J. (2022). Evaluación del bagazo Agave salmiana como sustrato para el cultivo de Pleurotus djamor. Revista Mexicana de Ingeniería Química, 21(1), Bio2735-Bio2735.
- Velázquez-De Lucio, B. S., Hernández-Domínguez, E. M., Falcón-León, M. P., Téllez-Jurado, A., & Álvarez-Cervantes, J. (2024). Revalorization of degraded maguey pulquero substrate for Lycopersicon esculentum germination. Current Research in Microbial Sciences, 7, 100283.
- Viruthambigai, S., Kannan, R., Arumugam, P. M., Ramamoorthy, V., Reihana, R., & Parthiban, V. K. (2019). Studies on morphological and growth characters of new *Pleurotus* isolates. *J Pharmacogn Phytochem*, 8(3), 3328-3330.
- Wali, A., Gupta, M., Gupta, S., Sharma, V., Salgotra, R. K., & Sharma, M. (2020). Lignin degradation and nutrient cycling by white rot fungi under the influence of pesticides. *3 Biotech*, *10*, 1-7. https://doi.org/10.1007/s13205-020-02251-z

- Wang, S., Bao, L., Zhao, F., Wang, Q., Li, S., Ren, J., Li, L., Wen, H., Guo, L., & Liu, H. (2013). Isolation, identification, and bioactivity of monoterpenoids and sesquiterpenoids from the mycelia of edible mushroom *Pleurotus cornucopiae*. *Journal of Agricultural and Food Chemistry*, 67(21), 5122-5129. https://doi.org/10.1021/jf401612t
- Wu, X., Zheng, S., Cui, L., Wang, H., & Bun, T. N. (2010). Isolation and characterization of a novel ribonuclease from the pink oyster mushroom *Pleurotus djamor. The journal of general and applied microbiology*, 56(3), 231-239. https://doi.org/10.2323/jgam.56.231
- Zhang, M., Cheung, P. C., Zhang, L., Chiu, C. M. (2004). Carboxymethylated β-glucans from mushroom sclerotium of *Pleurotus tuber-regium* as novel water-soluble antitumor agent. *Carbohydrate polymers*, 57(3), 319-325.
- Zou, G., Nielsen, J. B., Wei, Y. (2023). Harnessing synthetic biology for mushroom farming. *Trends in Biotechnology*, 47(4), 480-493.