

### **Agroindustrial Science**

Website: http://revistas.unitru.edu.pe/index.php/agroindscience

Escuela de Ingeniería Agroindustrial

> Universidad Nacional de Trujillo

### Review

# Pomegranate (*Punica granatum*): a functional superfruit with therapeutic properties

Granada (Punica granatum): una superfruta funcional con propiedades terapéuticas

Angie Nizama-Chapoñan<sup>1</sup> (D); Osni Rodriguez-Liñan<sup>1</sup> (D); Luz María Paucar-Menacho<sup>1,\*</sup> (D)

<sup>1</sup> Universidad Nacional del Santa, Facultad de Ingeniería, Departamento de Ingeniería Agroindustrial y Agrónoma, Av. Universitaria s/n, Urb. Bellamar, Nuevo Chimbote, Ancash, Perú.

#### ABSTRACT

The Pomegranate (*Punica granatum*) is a fruit that contains innumerable chemical compounds with a high biological value distributed in the bark, carpel membranes, juice (arils) and seeds. The Pomegranate known as a super fruit because of its proven antioxidant power and its health benefits that help slow down the aging process, maintain healthy skin, reduce blood pressure thus fighting heart disease, promote blood circulation, and prevents some types of cancer. The pomegranate has a high content of calcium, magnesium, potassium, and phosphorus (0.01%, 0.012%, 0.236%, and 0.036% respectively), which are part of various enzymes that help prevent alterations in the metabolism of fats and carbohydrates. The purpose of this work was to compile the various investigations on the therapeutic properties of the compounds of the pomegranate.

Keywords: Punica granatum; antioxidants; phenolic compounds; gallic acid.

#### RESUMEN

La granada (*Punica granatum*) es un fruto que contiene innumerables compuestos químicos de alto valor biológico distribuidos en la corteza, las membranas del carpelo, el jugo (arilos) y las semillas. La granada es conocida como una súper fruta por su probado poder antioxidante y sus beneficios para la salud que ayudan a retrasar el proceso de envejecimiento, a mantener una piel sana, a reducir la presión sanguínea combatiendo así las enfermedades cardíacas, a promover la circulación sanguínea y a prevenir algunos tipos de cáncer. La granada tiene un alto contenido de calcio, magnesio, potasio y fósforo (0,01%, 0,012%, 0,236% y 0,036% respectivamente), que forman parte de diversas enzimas que ayudan a prevenir las alteraciones en el metabolismo de las grasas y los carbohidratos. El propósito de este trabajo fue recopilar las diversas investigaciones sobre las propiedades terapéuticas de los compuestos de la granada.

Palabras clave: Punica granatum; antioxidantes; compuestos fenólicos; ácido gálico.

#### 1. Introduction

Pomegranate (*Punica granatum*) is the fleshy fruit from the pomegranate tree, which grows in tropical and subtropical areas of the world. The seeds are embellished with a juicy, refreshing, and sweetand-sour-flavored pulp (Stover and Mercure, 2007). In the world of finance, the main exporters of pomegranate are India, Egypt, Turkey, with 21.2%, 14.3% and 14.2%, respectively, where Peru is located in the eighth place with 3% of world exports (Records, 2019) According to the statistical data of the last years the great increase exponentially in Peru, passed from 928.2 t in the year 2000 to 46 382.9 t in 2018, registering an annual average rate of 24.3%. Being 2011 (4,526 t) the beginning of large-scale production in the country, and consolidated in 2018 (46,382.9 t), as a result of high global demand for this fruit, could become the star of Peruvian agroexports, following the route of the blueberries.

According to Minagri (2018) in Peru, the departments that contribute to the national production are; Ica with 84.9% in 2018, complementing the commercial production

Recibido 17 junio 2020 Aceptado 27 julio 2020

\*Autor correspondiente: luzpaucar@uns.edu.pe (L. Paucar-Menacho) DOI: <u>http://dx.doi.org/10.17268/agroind.sci.2020.03.14</u> Arequipa (6.6%), Lambayeque (4%) and Lima provinces (3%), with a joint contribution of 13.6%, in this way the 5 remaining regions (Ancash, Apurimac, La Libertad, Moguegua and Tacna) contributed with 1.5%. Consequently, the importing countries of Peruvian pomegranate are the Netherlands (50.7%), Russian Federation (16.9%), United Kingdom (8.4%), Canada (3.5%), etc. To the extent that campaigns are promoted to disseminate the nutritional and health benefits of this fruit, its consumption will likely grow, as is happening with blueberries and to a lesser extent with aguaymanto and other fruits with antioxidant properties. All components of the Pomegranate, peel, juice, flower, and seed, offer a large number of health benefits' such as the elimination of water and salts through the kidneys so it is considered an excellent diuretic achieving an adequate hydro saline balance of the body (Ragab, 2019). Not to mention its components help in the treatment and prevention of cancer (Fellah, 2018). The most important derivative of the pomegranate is its juice, without a doubt the most studied part with multiple references in scientific literature worldwide (Lucci et al., 2015; Murthy, 2017). The food industry currently needs antioxidants, polyphenols, and other functional nutrients from natural sources to be applied in the development of new products (lqbal *et al.*, 2008; Fructuoso *et al.*, 2014). The objective of this research is to provide information regarding the composition and related health benefits of the pomegranate (Lansky and Newman, 2007).

#### 1.1 Composition of the pomegranate

Table 1 shows the proximal composition of the edible and inedible portion of the pomegranate such as bark, root, leaves, flowers, and fruits, which are phenols 2.4 to 9.3 g/l, anthocyanins 0.815 to 7.760 g/l, of juice and polyphenols which give it its bright color, as well as essential vitamins (folate and vitamin K) (Madrigal et al., 2009). The bark and root of the pomegranate contain flavonoids and amino (Alu'datt, 2017). In the leaves, flowers and peels are found tannins, flavones, gallic and ursolic acid which are the most abundant along with guercetin, ellagitannins, luteolin, and apigenin. The seeds make up 12 to 20% of the total weight of the fruit, 99% of the oil extracted from them are triglycerides, 80% is octadecatrienoic acid and in smaller percentages are the sterols, steroids, and cerebrosides. The matrix of the seeds contains hydroxycinnamic acids and lignin derivatives with high antioxidant power.

#### Table 1

Percentage composition of the pomegranate (g / 100 g)

| V   | /alues (g / 100 g)            | USDA<br>(2009) | de Lama and Tezén<br>(2017) | Calín-Sánchez y<br>Carbonell-Barrachina<br>(2012) |
|-----|-------------------------------|----------------|-----------------------------|---------------------------------------------------|
| Р   | PROXIMAL                      |                |                             |                                                   |
| V   | Vater                         | 77.93 g        | 72.6-86.4 g                 | 80.97 g                                           |
| E   | nergy                         | 83 kcal        | -                           | 68 kcal                                           |
| Р   | Proteins                      | 1.67 g         | 0.05-1.6 g                  | 0.95 g                                            |
| Т   | otal Lipids                   | 1.17 g         | 0.9 g                       | 0.30 g                                            |
|     | Ashes                         | 0.53 g         | 0.36-0.73 g                 | -                                                 |
| С   | Carbohydrates (By Difference) | 18.7 g         | 15.47-19.6 g                | 17.17 g                                           |
|     | otal Dietary Fiber            | 4 g            | 3.4-5 g                     | 0.6 g                                             |
| Т   | otal Sugars                   | 13.67 g        | -                           | 16.57                                             |
| < v | /ITAMINS                      |                |                             |                                                   |
| V   | /itamin C, Ascorbic Acid      | 10.2 mg        | 4-4.2 mg                    | 6.1 mg                                            |
| Т   | hiamine                       | 0.067 mg       | -                           | -                                                 |
| R   | Riboflavin                    | 0.053 mg       | 0.012-0.03 mg               | -                                                 |
| N   | liacin                        | 0.293 mg       | 0.18-0.30 mg                | -                                                 |
| V   | /itamin E, Alpha -Tocopherol  | 0.6 mg         | -                           | 0.60 mg                                           |
| 2 ν | /itamin K                     | 16.4 mcg       | -                           | 4.6 ug                                            |
| N   | MINERALS                      |                |                             |                                                   |
| C   | Calcium                       | 10 mg          | 3-12 mg                     | 4.6 mg/L                                          |
|     | ron                           | 0.3 mg         | 0.3-1.2 mg                  | 3 mg/L                                            |
| N   | lagnesium                     | 12 mg          | -                           | 65.8 mg/L                                         |
| S P | Phosphorus                    | 36 mg          | 8-37 mg                     | -                                                 |
| P   | Potassium                     | 236 mg         | -                           | 933 mgL                                           |
| a s | Sodium                        | 3 mg           | -                           | 25.9 mg/L                                         |
| Z   | linc                          | 0.35 mg        | -                           | 4.4 mg/L                                          |
| S C | Copper                        | 0.158 mg       | -                           | 2.1 mg/L                                          |
| Ν   | langanese                     | 0.119 mg       | -                           | 1.9 mg/l                                          |

## 2. All parts of the pomegranate are beneficial to our health

#### 2.1 Pomegranate shell

The peel of the pomegranate (30-40% of the whole fruit) which can be considered an industrial waste product (non-toxic) and non-valuable is one of the most important sources of biologically active compounds compared to an edible pulp (Ragab, 2019). According to (Xie, 2019) phenolic compounds (a class of bioactive phytochemicals) are mainly concentrated in the rind portion of the pomegranate fruit, the main phenolic compounds being flavonoids (anthocyanins, anthoxanthins, tannins, and phenolic acids) (Singh *et al.*, 2018; Yan, 2017). As can be seen in Figure 1 shows the external parts of the pomegranate, indicating which were studied for their clinical benefits, for example:

#### 2.1.1 Antidiabetic power

When our body cannot regulate the sugar concentration in the blood, it is called diabetes. The anti-diabetic capacity of pomegranate husk extract was demonstrated in a study where a solution of pomegranate husk extract and  $\alpha$ -amylase enzyme was mixed, the same was done with  $\alpha$ - glucosidase. The result was that all samples inhibited both the  $\alpha$ - amylase enzyme and the  $\alpha$ - glucosidase by 50% (Šavikin and Živković, 2018). Also, Gharib and Kouhsari (2019) they concluded that all this process is attributed to gallic and ellagic acid-reducing blood glucose and increased plasma insulin level, which indicates a high rate of diabetes prevention, this was verified in diabetic lab rats used for the study.

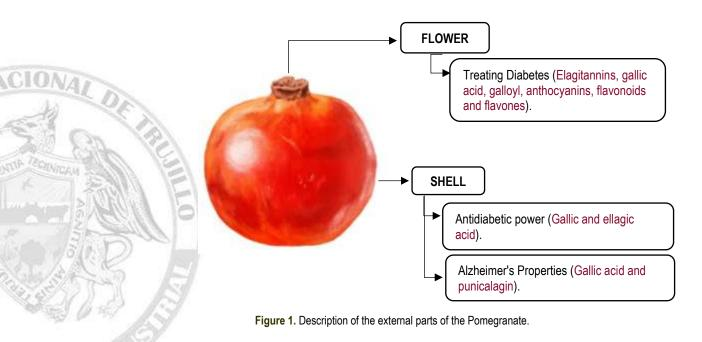
#### 2.1.2 Anti-alzheimer's properties

Alzheimer's is a neurodegenerative disease that causes problems with memory, thought and behavior, and is characterized by a reduction in the level of the neurotransmitter acetylcholine. He claims (Wu, 2019) that pomegranate husk extract exhibits anti-neurodegenerative properties through enzyme inhibition tests that are associated with the development of neurodegenerative disorders. Tyrosinase (Tyr), is a key enzyme in the synthesis of melanin, the formation of neuromelanin (an enzyme associated with hypertension and Parkinson's) and acetylcholinesterase (AChE), the results successfully showed maximum inhibition of these enzymes, gallic acid inhibits AChE and punicalagin for tyrosinase as main compounds of this bioactive (Setiadhi et al., 2019).

#### 2.2 Pomegranate flower

Pomegranate flowers have more antioxidant activity than leaves (Fellah, 2018; Yisimayili, 2019; Zhang *et al.*, 2011). The decoction stops the bleeding and the purging. It has medicinal properties such as infusion of the sprouts that are used to cure chronic diarrhea, especially in children (Liu, 2018; Jafri *et al.*, 2000).

The alcoholic extract of pomegranate flowers has a powerful free radical scavenging, antioxidant activities thanks to anthocyanins and hepatoprotective. It can protect against oxidative damage to lipids and proteins, and to increase/maintain the levels of antioxidant molecules and enzymes in vivo (Abdolahi, 2018; Zhang *et al.*, 2011).



It shows strong anti-Alzheimer's activity and can be considered potentially useful as a source of natural anti-AChE and anti-BuChE compounds. According to studies carried out on the pomegranate flowers of 7 varieties, the results showed the activities of cholinesterase against the two types: acetylcholi-nesterase (AChE) and butyrylcholinesterase (BuChE,), with the flowers showing greater anti-AChE activity than the leaves. On the other hand, they show that while the brain's AChE activity decreases continuously, BuChE increases continuously during the progression of the disease (Giacobini, 2004). To date, one therapeutic strategy for the continued management of ellagic acid is the use of agents with the ability to effectively inhibit AChE and BuChE (Mohamed and Rao, 2011).

#### 2.3 Pomegranate juice

Pomegranate juice has recently received a great deal of attention for its health benefit mainly due to its high polyphenol content and related antioxidant capacity (Murthy, 2017). Pomegranate juice (PJ) is the major contributor to the intake of pomegranate containing 85% water, 10% total sugars, 1.5% pectin, ascorbic acid, and

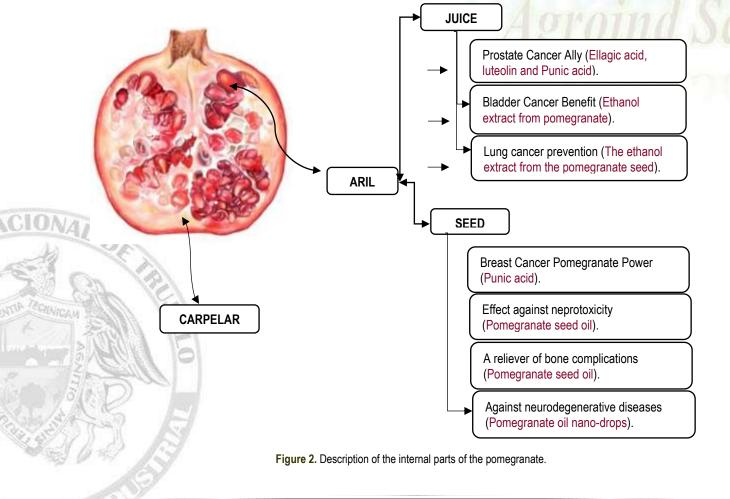
polyphenols (Aviram *et al.*, 2000). As can be seen in Figure 2 shows the internal parts of the pomegranate, indicating which were studied for their clinical benefits, for example:

#### 2.3.1 Anti-cancer properties

In recent years, countless clinical trials have been conducted on the anti-cancer properties of the pomegranate (Núñez-Sánchez et al., 2014). The investigations have shown that pomegranate juice has protective properties against prostate cancer. For prostate-specific antigen (PSA) there was a 14.7% increase in patients who received a dietary supplement consisting of pomegranate, a good source of polyphenols (Thomas et al., 2014). Pomegranate juice, extracts, and whole fruit powder are usually given to patients with early to cancer are mid-stage also used as antidepressants (Valdés et al., 2017).

## 2.3.2 The pomegranate, an ally against prostate cancer

This disease is the second leading cause of death among men (Lee *et al.*, 2012). In vitro studies have found that pomegranate fruit extract (PFE) and ellagic acid (EA) regulates the expression of the pro-apoptotic genes, Bax and Bak, in the prostate tumor cells (Malik and Mukhtar, 2006).



Also, Melgarejo (2019) that in vivo using transgenic rats for model prostate adenocarcinoma (TRAP) showed that both pomegranate juice and ellagic acid inhibited prostate tumor growth, proliferation, and progression.

The components of pomegranate juice: ellagic acid (EA), luteolin (L) and punic acid (PA) have been found to significantly suppress prostate tumor growth (Wang *et al.*, 2012). Phenolic compounds were found to exert anti-angiogenic activity and anti-proliferative effects, and induced apoptosis in prostate tumors. Therefore, the pomegranate is an effective chemotherapeutic agent for the treatment of prostate cancer.

#### 2.3.3 Bladder cancer benefits

Bladder cancer is one of the most widespread lethal malignancies of the urinary tract, with poor outcomes for patients with advanced stages of the disease (Fahmy *et al.*, 2016). Pomegranate is known to be a highly significant functional food playing a crucial role in the treatment of bladder cancer (Masci *et al.*, 2016). According to Lee *et al.*, (2013) reported that pomegranate ethanol extract (PEE) suppressed tumor cell proliferation of urothelial bladder carcinoma (UBUC). Besides, Wu *et al.* (2016) the study also showed that the ethanol extract has anti-proliferative and apoptotic activities.

#### 2.3.4 Lung cancer prevention

Lung cancer has been identified as the most common cancer worldwide, with about 1.8 million new cases in 2012. They demonstrated (Banerjee, 2019; Modaeinama et al., 2015) that pomegranate ethanol extract (PPE) and seed extract possessed antioxidant properties and inhibited the growth and proliferation of A549 cells in vitro. Cellular lung carcinoma treatment with pomegranate leaf extract (PLE) inhibited cell invasion and migration via cell cycle arrest in the G2/M phase, reduced matrix metalloproteinase expression, and reduced mitochondrial membrane potential. Taken together, these studies suggest that pomegranate has potent chemotherapeutic properties that exert anti-cancer activities on lung carcinoma by inducing apoptosis, inhibiting cell growth and proliferation, and thereby preventing the migration and progression of lung cancer (Khan et al., 2007).

#### 2.4 Pomegranate seed

Generally, pomegranate seeds are considered a loss of pomegranate juice production. However,

according to studies seed oil contains 65-80% of conjugated fatty acids, especially punicic acid (Gasmi and Sanderson, 2010). As can be seen in Fig.2 these bioactive compounds have a beneficial effect on health and help prevent a variety of diseases, including cancer (Nemazifard, 2016).

# 2.4.1 The power of the pomegranate against breast cancer

Breast tumors are the second leading cause of death among women worldwide and are found to be more common in less developed regions (Chen *et al.*, 2015). Pomegranates have proven to be a promising therapeutic agent against breast tumors (Rocha *et al.*, 2012).

Studies revealed powerful antioxidant activity of pomegranate seed extract of the Italian variety "Dente di Cavallo" through different mechanisms of action, as well as anti-proliferative activity in the human breast cancer cell line (Lucci *et al.*, 2015). The effect of punicic acid inhibits the growth of both an insensitive estrogen line of breast cancer cells (MDA-MB-231) with 92% and an estrogensensitive cell line (MDA-ERα7) with 96%, compared to untreated cells (Grossmann *et al.*, 2010).

#### 2.4.2 Effect against nephrotoxicity

Applied scientific research in laboratory rats found that pomegranate seed oil was able to protect the kidney against gentamicin nephrotoxicity, improving kidney function, all by reducing urine protein and glucose, reducing serum urea and creatinine, decreasing malondialdehyde (MDA) as an indicator of lipid peroxidation and also increasing thiol content as a protective factor (Boroushaki *et al.*, 2014).

#### 2.4.3 A reliever of bone complications

Studies on rats have shown that the consumption of 5% granda seed oil (PSO) in the diet has beneficial properties on bone tissue about age (Mditshwa *et al.*, 2013). It has anti-inflammatory properties and helps against osteoporosis and powerful anti-oxidants both in vitro and in VIVO (Spilmont *et al.*, 2013).

## 2.4.4 Pomegranate seed against neurodegenerative diseases

Neurodegenerative diseases are fatal disorders that affect a large number of individuals in our society. Therefore one of the researches is based on the pomegranate oil nano-drops whose specific size generates a strong clinical effect, according to studies the Nano-PSO applied to asymptomatic mice and already sick mice results in a significant delay of the disease, reduces lipid oxidation and neuronal loss (Mizrahi *et al.*, 2014). This is because Pearl Seed Oil (PSO) protects cellular lipids from oxidative stress, indicating a strong neuroprotective effect, as lipids and protein oxidation are known to be important features of all neurodegenerative diseases (Haider *et al.*, 2011).

#### 3. Critical appraisal

The analysis based on studies about the benefits that the pomegranate offers us is complex. However, it has been possible to demonstrate in multiple articles of experimental investigation, the functional properties of the pomegranate. The information obtained in these articles is directed towards the investigation of innovative methods of treatments using this fruit as an ally to fight inflammatory cardiovascular neurodegenerative diseases, obesity, diabetes, and to delay the effects of cancer. The statistics show us that the health benefits found concerning the pomegranate have been on the rise over the last 6 years. Researchers are currently showing interest in studying the healing properties of this fruit, however, the lack of a research article that compiles in a single document the health benefits provided by the pomegranate. As expected, that future research will focus more on the nonmarketed raw materials of the pomegranate helping to complement the experimental studies already conducted.

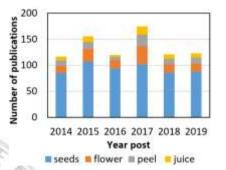


Figure 3. Publications of scientific articles on the pomegranate (*Punica granatum*) information obtained from the Scopus database (search criteria: ARTICLE TITLE, ABSTRACT, KEYWORDS: "Pomegranate" and type of DOCUMENT TYPE: "ALL").

#### 4. Conclusions

ROIND

The pomegranate (*Punica granatum*) has been defined as a functional food because of its great quantity of antioxidants, which are mostly unknown by those who consume it. For this reason, the scientific studies carried out on this fruit show us its high content of bioactive

compounds and polyphenols that are found in all its parts, mainly in the juice and its peel, which shows that the pomegranate is the fruit that has the most beneficial properties for humans, boosting the immune system and providing the necessary antioxidants used as a natural medicine to prevent bone complications, diabetes, hypertension and help delay the various types of cancer, improving the quality of life of the population.

#### ORCID

- A. Nizama-Chapoñan D https://orcid.org/0000-0003-1061-974X
- O. Rodriguez-Liñan https://orcid.org/0000-0002-0696-3233
- L.M. Paucar-Menacho D http://orcid.org/0000-0001-5349-6167

#### References

- Abdolahi, N.; Soltani, A.; Mirzaali, A.; Soltani, S.; Balakheyli, H.; Aghaei, M. 2018. Antibacterial and antioxidant activities and phytochemical properties of *Punica granatum* flowers in Iran. Iranian Journal of Science and Technology, Transaction A: Science 42(3): 1105-1110.
- Alu'datt, M.H.; Rababah, T.; Alhamad, M.N.; Johargy, A.; Gammoh, S.; Ereifej, K.; Almajoul, A.; Al-Karaki, G.; Kubow, S.; Ghozlan, K.A. 2017. Phenolic contents, in vitro antioxidant activities and biological properties, and HPLC profiles of free and conjugated phenolics extracted from onion, pomegranate, grape, and apple. International Journal of Food Properties 20(2): 1823-1837.
- Aviram, M.; Dornfeld, L.; Rosenblat, M.; Volkova, N.; Kaplan, M.; Coleman, R.; Hayek, T.; Presser, D.; Fuhrman, B. 2000. Pomegranate juice consumption reduces oxidative stress, atherogenic modifications to LDL, and platelet aggregation: studies in humans and in atherosclerotic apolipoprotein Edeficient mice. The American Journal of Clinical Nutrition 71(5): 1062-1076.
- Calín-Sánchez, Ángel.; Carbonell-Barrachina, Angel. 2012. La granada y sus productos derivados: Propiedades beneficiosas para la salud. Editorial Académica Española, Alemania. 66pp.
- Chen, H.S.; Bai, M.H.; Zhang, T.; LI, G.D.; Liu, M. 2015. Ellagic acid induces cell cycle arrest and apoptosis through TGF-β/Smad3 signaling pathway in human breast cancer MCF-7 cells. International Journal of Oncology 46(4): 1730-1738.
- De Lama Valderrama, D.A.; Tezén Bacigalupo, P.A. 2017. Estudio de prefactibilidad de la implementación de una empresa procesadora de arilos de granada y jugo concentrado de maracuyá para su exportación al mercado europeo. Tesis para obtener el título de Ingeniero Industrial. Pontificia Universidad Católica del Perú, Lima-Perú.
- Fahmy, O.; Khairul-Asri, M.G.; Stenzl, A.; Gakis, G. 2016. The current status of checkpoint inhibitors in metastatic bladder cancer. Clinical & Experimental Metastasis 33(7): 629-635.
- Fellah, B.; Bannour, M.; Rocchetti, G.; Lucini, L.; Ferchichi, A. 2018. Phenolic profiling and antioxidant capacity in flowers, leaves and peels of Tunisian cultivars of *Punica granatum* L. Journal of Food Science and Technology 55(9): 3606-3615.
- Fructuoso, J.A.; Reyes, S.R.; Casanova, E.V.; Romero, D.R.; Burgos, K.C. 2014. Capacidad antioxidante del zumo y de los extractos hidroalcohólico y acuoso obtenidos de *Punica granatum* y su relación con el contenido de polifenoles. Pharmaciencia 2: 50-55.
- Gasmi, J.; Sanderson, J.T. 2010. Growth inhibitory, antian-drogenic, and pro-apoptotic effects of punicic acid in LNCaP human prostate cancer cells. Journal of Agricultural and Food Chemistry 58(23): 12149-12156.
- Gharib, E.; Montasser Kouhsari, S. 2019. Study of the anti-diabetic activity of *Punica granatum* L. Fruits aqueous extract on the alloxan-diabetic wistar rats. Iranian Journal of Pharmaceutical Research: IJPR 18(1): 358-368.

- Giacobini, E. 2004. Cholinesterase inhibitors: new roles and therapeutic alternatives. Pharmacological Research 50(4): 433-440.
- Grossmann, M.E.; Mizuno, N.K.; Schuster, T.; Cleary, M.P. 2010. Punicic acid is an omega-5 fatty acid capable of inhibiting breast cancer proliferation. International Journal of Oncology 36(2): 421-426.
- Haider, L.; Fischer, M.T.; Frischer, J.M.; Bauer, J.; Höftberger, R.; Botond, G.; Esterbauer, H.; Binder, C.J.; Witztum, J.L.; Lassmann, H. 2011. Oxidative damage in multiple sclerosis lesions. Brain: A Journal of Neurology 134(7): 1914-1924.
- Iqbal, S.; Haleem, S.; Akhtar, M.; Zia-ul-Haq, M.; Akbar, J. 2008. Efficiency of pomegranate peel extracts in stabilization of sunflower oil under accelerated conditions. Food Research International 41(2): 194-200.
- Jafri, M.A.; Aslam, M.; Javed, K.; Singh, S. 2000. Effect of Punica granatum Linn. (flowers) on blood glucose level in normal and alloxan-induced diabetic rats. Journal of Ethnopharmacology 70(3): 309-314.
- Khan, N.; Hadi, N.; Afaq, F.; Syed, D.N.; Kweon, M.-H.; Mukhtar, H. 2007. Pomegranate fruit extract inhibits prosurvival pathways in human A549 lung carcinoma cells and tumor growth in athymic nude mice. Carcinogenesis 28(1): 163-173. Lansky, E.P.; Newman, R.A. 2007. Punica granatum (pomegranate)
- Lansky, E.P.; Newman, R.A. 2007. Punica granatum (pomegranate) and its potential for prevention and treatment of inflammation and cancer. Journal of Ethnopharmacology 109(2): 177-206.
- Lee, S.T.; Wu, Y.L.; Chien, L.H.; Chen, S.T.; Tzeng, Y.K.; Wu, T.F. 2012. Proteomic exploration of the impacts of pomegranate fruit juice on the global gene expression of prostate cancer cell. Proteomics 12(21): 3251-3262.
- Lee, S.T.; Lu, M.H.; Chien, L.H.; Wu, T.F.; Huang, L.C.; Liao, G.I. 2013. Suppression of urinary bladder urothelial carcinoma cell by the ethanol extract of pomegranate fruit through cell cycle arrest and apoptosis. BMC Complementary and Alternative Medicine 13(1): 364.
- Liu, Y.&. 2018. Liquid chromatography coupled with time-of-flight tandem mass spectrometry for comprehensive phenolic characterization of pomegranate fruit and flower extracts used as ingredients in botanical dietary supplements. Journal of Separation Science 41(15): 3022-3033. Lucci, P.; Pacetti, D.; Loizzo, M.R.; Frega, N.G. 2015. *Punica*
- Lucci, P.; Pacetti, D.; Loizzo, M.R.; Frega, N.G. 2015. Punica granatum cv. Dente di Cavallo seed ethanolic extract: Antioxidant and antiproliferative activities. Food Chemistry 167: 475-483.
- Madrigal-Carballo, S.; Rodriguez, G.; Krueger, C.G.; Dreher, M.; Reed, J.D. 2009. Pomegranate (*Punica granatum* L.) supplements: Authenticity, antioxidant and polyphenol composition. Journal of Functional Foods 1(3): 324-329.
- Malik, A.; Mukhtar, H. 2006. Prostate cancer prevention through pomegranate fruit. Cell cycle 5(4): 371-373.
- Masci, A.; Coccia, A.; Lendaro, E.; Mosca, L.; Paolicelli, P.; Cesa, S. 2016. Evaluation of different extraction methods from pomegranate whole fruit or peels and the antioxidant and antiproliferative activity of the polyphenolic fraction. Food Chemistry 202: 59-69.

CION

**TECHNICAM** 

111

- Mditshwa, A.; Fawole, O.A.; Al-Said, F.; Al-Yahyai, R.; Opara, U.L. 2013. Phytochemical content, antioxidant capacity and physicochemical properties of pomegranate grown in different microclimates in South Africa. South African Journal of Plant and Soil 30(2): 81-90.
- Melgarejo, P.; Legua, P.; Pérez-Sarmiento, F.; Martínez-Font, R.; Martínez-Nicolás, J.J.; Giordani, E.; Tozzi, F.; Hernández, F. 2019. Effect of a new remediated substrate on bioactive compounds and antioxidant characteristics of pomegranate (*Punica granatum* L.) cultivar 'Purple Queen'. Archives of Agronomy and Soil Science 65(11): 1565-1574.
- MINAGRI Ministerio de la Agricultura. 2018. Agricultura peruana registra un crecimiento. Disponible en: http://www.minagri.gob.pe/portal/publicaciones-yprensa/noticias-2018/21029-agricultura-peruana-registra-uncrecimiento-permanente-comparado-a-otros-paisesdelatinoamerica.
- Mizrahi, M.; Friedman-Levi, Y.; Larush, L.; Frid, K.; Binyamin, O.; Dori, D.; Fainstein, N.; Ovadia, H.; Ben-Hur, T.; Magdassi, S.; Gabizon, R. 2014. Pomegranate seed oil nanoemulsions for the

prevention and treatment of neurodegenerative diseases: the case of genetic CJD. Nanomedicine: Nanotechnology, Biology and Medicine 10(6): 1353-1363.

- Modaeinama, S.; Abasi, M.; Abbasi, M.M.; Jahanban-Esfahlan, R. 2015. Anti-tumoral Properties of *Punica granatum* (Pomegranate) Peel Extract on Different Human Cancer Cells. Asian Pacific Journal of Cancer Prevention: APJCP 16(14): 5697-5701.
- Mohamed, T.; P.N. Rao, P. 2011. Alzheimer's Disease: Emerging Trends in Small Molecule Therapies. Current Medicinal Chemistry 18(28): 4299-4320.
- Murthy, S.N. 2017. Fermentative preparation of functional drink from Punica granatum using lactic acid bacteria and exploring its antitumor potential. IOP Conference Series: Materials Science and Engineering 263: 022045.
- Nemazifard, M.; Kavoosi, G.; Marzban, Z.; Ezedi, N. 2016. Physical, mechanical, water binding, and antioxidant properties of cellulose dispersions and cellulose film incorporated with pomegranate seed extract. International Journal of Food Properties 20(2): 1501-1514.
- Nuñez-Sánchez, M.A.; García-Villalba, R.; Monedero-Saiz, T.; García-Talavera, N.V.; Gómez-Sánchez, M.B.; Sánchez-Álvarez, C.; García-Albert, A.M.; Rodríguez-Gil, F.J.; Ruiz-Marín, M.; Pastor-Quirante, F.A.; Martínez-Díaz, F.; Yáñez-Gascón, M.J.; González-Sarrías, A.; Tomás-Barberán, F.A.; Espín, J.C. 2014. Targeted metabolic profiling of pomegranate polyphenols and urolithins in plasma, urine and colon tissues from colorectal cancer patients. Molecular Nutrition & Food Research 58(6): 1199-1211.
- Ragab, Tamer.; Nada, Ahmed.; Abobakr, Eman.; Shalaby, Al Shimaa.; Soliman, Ahmed.; Emam, Mahmoud.; El-Raey, Mohamed. 2019. Soft hydrogel based on modified chitosan containing *Punica granatum* peel extract and its nano-forms: Multiparticulate study on chronic wounds treatment. International Journal of Biological Macromolecules 135: 407-421.
- Records, T.D. 2019. Top ten Largest pomegranate producing. Retrieved from http://www.thedailyrecords.com/2018-2019-2020-2021/world-famous-top-10-list/world/largest
- pomegranate-producingcountries-world-statistics/6874/ Rocha, A.; Wang, L.; Penichet, M.; Martins-Green, M. 2012. Pomegranate juice and specific components inhibit cell and molecular processes critical for metastasis of breast cancer. Breast Cancer Research and Treatment 136(3): 647-658.
- Šavikin, K.; Živković, J.; Alimpić, A.; Zdunić, G.; Janković, T.; Duletić-Laušević, S.; Menković, N. 2018. Activity guided fractionation of pomegranate extract and its antioxidant, antidiabetic and antineurodegenerative properties. Industrial Crops and Products 113: 142-149.
- Setiadhi, R.; Sufiawati, I.; Hidayat, W. 2019. Identification of active component in red pomegranate (*Punica granatum* L.) seeds ethanolic extract. Journal of Dentomaxillofacial Science 4(2): 83.
- Singh, B.; Singh, J.P.; Kaur, A.; Singh, N. 2018. Phenolic compounds as beneficial phytochemicals in pomegranate (*Punica granatum* L.) peel: A review. Food chemistry 261: 75-86.
- Spilmont, M.; Léotoing, L.; Davicco, M.J.; Lebecque, P.; Mercier, S.; Miot-Noirault, E.; Pilet, P.; Rios, L.; Wittrant, Y.; Coxam, V. 2013. Pomegranate seed oil prevents bone loss in a mice model of osteoporosis, through osteoblastic stimulation, osteoclastic inhibition and decreased inflammatory status. The Journal of nutritional biochemistry 24(11): 1840-1848.
- Stover, E.; Mercure, E.W. 2007. The Pomegranate: A new look at the fruit of paradise. HortScience 42(5): 1088-1092.
- Thomas, R.; Williams, M.; Sharma, H.; Chaudry, A.; Bellamy, P. 2014. A double-blind, placebo-controlled randomised trial evaluating the effect of a polyphenol-rich whole food supplement on PSA progression in men with prostate cancer-the U.K. NCRN Pomi-T study. Prostate cancer and prostatic diseases 17(2): 180-186.
- USDA- United States Department of Agriculture. 2009. Nutrient data laboratory. Retrieved from:

http://www.nal.usda.gov/fnic/foodcomp/search

Valdés-Sustaita, B.; López-Rubalcava, C.; González-Trujano, M.E.; García-Viguera, C.; Estrada-Camarena, E. 2017. Aqueous extract of pomegranate alone or in combination with citalopram produces antidepressant-like effects in an animal model of menopause: Participation of estrogen receptors. International

- Journal of Molecular Sciences 18(12): 2643. Wang, L.; Ho, J.; Glackin, C.; Martins-Green, M. 2012. Specific Pomegranate juice components as potential inhibitors of prostate cancer metastasis. Translational Oncology 5(5): 344-355
- Wu, T.F.; Hsu, L.T.; Tsang, B.X.; Huang, L.C.; Shih, W.Y.; Chen, L. Y. 2016. Clarification of the molecular pathway of Taiwan local pomegranate fruit juice underlying the inhibition of urinary bladder urothelial carcinoma cell by proteomics strategy. BMC
- with the second s journal of biological macromolecules 137: 504-511.

- Xie, Z.L. 2019. Reactions of polyphenols in pomegranate peel with nitrite. Food Science and Nutrition 7(9): 3103-3109.
- Yan, L.; Zhou, X.; Shi, L.; Shalimu, D.; Ma, C.; Liu, Y. 2017. Phenolic profiles and antioxidant activities of six Chinese pomegranate (Punica granatum L.) cultivars. International Journal of Food Properties 20: S94-S107.
- Yisimayili, Z.; Abdulla, R.; Tian, Q.; Wang, Y.; Chen, M.; Sun, Z.; Li, Z.; Liu, F.; Aisa, H.A.; Huang, C. 2019. A comprehensive study Z.; Liu, F.; Aisa, H.A.; Huang, C. 2019. A comprehensive study of pomegranate flowers polyphenols and metabolites in rat biological samples by high-performance liquid chromatography quadrupole time-of-flight mass spectrometry. Journal of Chromatography A 1604: 460472.
  Zhang, L.; Fu, Q.; Zhang, Y. 2011. Composition of anthocyanins in pomegranate flowers and their antioxidant activity. Food Chemistry 127(4): 1444-1449.



